



Equity Research March 8, 2022

# Metals & Minerals

# **Denison Mines Corp.**

(DML-T) C\$2.08

Pivotal 2022 at Phoenix; Jurisdictional Risk Hits Uranium Market

# Craig Hutchison, P. Eng

Nicholas Clarke, CFA (Associate)

### **Event**

We have updated our estimates to reflect Denison's Q4/21 results and recent developments in the uranium market.

# **Impact: SLIGHTLY POSITIVE**

- Russian invasion of Ukraine brings the supply concentration and jurisdictional risks of the nuclear fuel supply chain to the forefront. – The rapidly developing military conflict in Ukraine has justifiably prompted serious concerns over both the human toll, along with the implications to key commodity markets including the uranium supply chain.
- The recent developments in Ukraine follow January's political unrest in Kazakhstan (which produces 40-45% of the world's uranium) and shines a spotlight on the concentrated supply risk now facing nuclear utilities as they contract material going forward. We note that not only is Russia the largest uranium enricher globally, but a large amount of Kazakh-produced uranium passes through Russia to the Port of St. Petersburg on route to end consumers.
- In our view, these crises should incentivize nuclear utilities to look to contract uranium from more stable jurisdictions, including Canada, which should benefit Denison over the next few years as it looks to commit Phoenix's future production. We point to Cameco's recent LT contracting success as an indicator that this shift is starting to unfold. Additionally, we note that recent media reports out of Belgium suggest a potential shift in sentiment in favor of nuclear power as the implications of the Ukraine crisis develop and energy prices in Europe continue to rise.
- 2022 outlook In addition to the feasibility study targeted for year end/early 2023, the company expects to submit the project's draft EIS and initiate the licensing process in 2022. The company's development budget for 2022 totals \$36mm, which is well supported by a 2021YE cash position of \$64mm. In addition, the company holds a strategic physical uranium investment of 2.5Mlbs valued at ~US \$127.5mm at current spot prices.

## **TD Investment Conclusion**

We are maintaining our HOLD recommendation and C\$2.25 target price. The recent events in the Ukraine, in our view, highlight the important role that Denison and its Wheeler River project can play in the long-term uranium supply chain.

Recommendation:	HOLD
Risk:	SPECULATIVE
12-Month Target Price:	C\$2.25
12-Month Dividend (Est.):	C\$0.00
12-Month Total Return:	8.2%

Market Data (C\$)	
Current Price	C\$2.08
52-Week Range	\$1.17 - \$2.65
Mkt Cap (f.d.) (\$mm)	\$1,724.5
EV (\$mm)	\$1,414.6
Current Dividend	\$0.00
Dividend Yield	0.0%
Avg. Daily Trading Vol.	7,472,079

Financial Data (C\$)	
Fiscal Y-E	December
Shares O/S (f.d)(mm)	829.1
Float Shares (mm)	812.4
NAVPS	\$2.10
Working Cap (\$mm)	\$70.5

Estimates (C\$)				
Year	2020A	2021A	2022E	2023E
EPS (f.d.)	(0.03)	(0.03)	(0.05)	(0.03)
EPS (f.d.) (old)	-	(0.04)	(0.03)	-

EPS (f.d.) Quarterly Estimates (C\$)						
Year	2020A	2021A	2022E	2023E		
Q1	(0.01)	(0.01)	(0.01)	_		
Q2	0.00	(0.01)	(0.01)	-		
Q3	(0.01)	0.00	(0.01)	_		
Q4	(0.01)	0.00	(0.01)	_		

Supplemental Data				
Year	2020A	2021A	2022E	2023E
U3O8 (US\$/lb)	30	35	50	55

All figures in C\$, unless otherwise specified



# **Company Profile**

Denison Mines Corp. has a diversified portfolio of uranium assets, including an interest in the McClean Lake milling operation; development projects; an environmental management division; and exploration properties located in Canada's Athabasca Basin.



Equity Research March 8, 2022

# **Details**

**Utility term contracting cycle off to a strong start in 2022 –** Cameco reported on February 9 that the company had already completed 40mmlbs of contracting YTD (30mmlbs were added to its contract portfolio in all of 2021), triggering its decision to restart its idled McArthur River operation in a layered approach in conjunction with moderate curtailments at Cigar Lake.

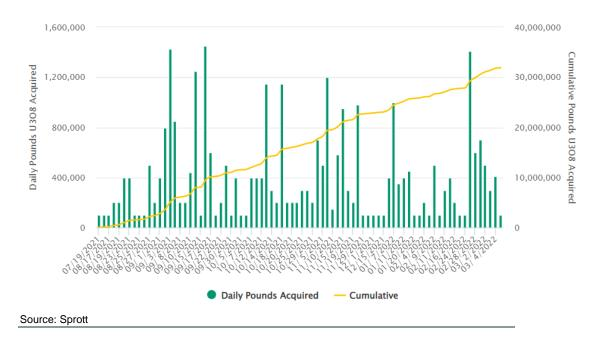
Cameco also highlighted longer durations, greater volumes, and delivery into the 2030's in its contracting discussions, all further indicating the resumption of a term contracting cycle and the further development of strong fundamentals across the uranium market. Continued escalation of the Russia-Ukraine military conflict could further catalyze recent contracting cycle momentum in favor of more stable jurisdictions.

Ux Consulting reported a spot price of US\$51.00/lb U<sub>3</sub>O<sub>8</sub> on March 7, up \$8.00/lb (~19%) since February 22 as capital continues to flow into the sector via the Sprott Physical Uranium Trust (SPUT). SPUT alone has added over 4.0mmlbs to its portfolio since the conflict began as shares have traded at a premium to their underlying holdings.

Ux Consulting added that, although global utilities are only 3% and 6% uncovered in 2022 and 2023, this coverage assumes all contracts (including Russian-sourced supply) are delivered, a topic of increasing investor speculation as sanctions continue to develop daily.

We continue to forecast an average uranium price of US\$50/lb in 2022, increasing to US\$55/lb in 2023. Our long-term (≥2024) incentive price of US\$55/lb is also unchanged.

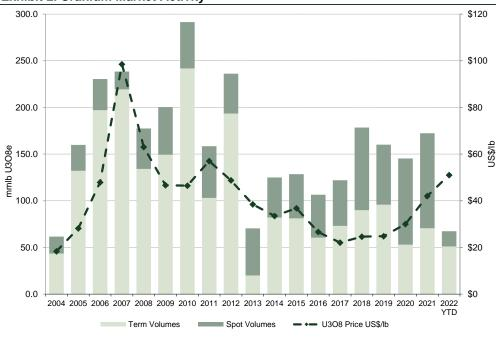
Exhibit 1. Sprott Daily Uranium (U<sub>3</sub>O<sub>8</sub>) Acquisitions



Page 2 of 9

Equity Research March 8, 2022





Source: UxC, TD Securities

# Exhibit 3. Spot and Term Uranium Prices (US\$/lb)



Source: UxC, TD Securities



Equity Research March 8, 2022

# **Outlook**

### Exhibit 4. Denison 2022 Budget

Business Segment	2022 Outlook C\$000	Commentary
Mining Segment		
Mineral Sales	\$2,044	Revenues of SABRE test mining program
Development and Operations	(\$1,704)	Midwest JV and legacy mine site expenditures
Exploration	(\$7,213)	Various projects
Mineral Property Exploration & Evaluation	(\$20,356)	Largely spending at Wheeler River
JCU Cash Contributions	(\$713)	Related to JV spending
	(\$27,942)	<del>-</del>
DES Segment		
DES Environmental Services	\$1,185	_\$7.2mm of revenues offset by \$6.0mm of expenses
	\$1,185	
Corporate and Other Segment		
Corporate Administration & Other	(\$9,477)	Includes \$7.5mm in G&A
·	(\$9,477)	_
<b>Total Forecasted Cash Outflow</b>	(\$36,234)	
Source: company, TD Securities		

Phoenix feasibility study targeted for late 2022/early 2023 – The Phoenix feasibility study will reflect the change in mine design from the 'freeze-dome' configuration modeled in the 2018 pre-feasibility study to a phased or modular freeze-wall approach. The FS should also incorporate an updated resource estimate based on drilling conducted since 2018.

**EIS submission planned in 2022** – We expect Denison to submit a draft Environmental Impact Study (EIS) for Phoenix this year. This will initiate the Federal and Provincial regulatory body review process, during which the Canadian Nuclear Safety Commission and Ministry of Environment will conduct an Environmental Assessment (EA). We expect the company to begin the licensing application process in 2022 as well.

In addition to the above, development activities in 2022 include the completion of the inground feasibility field test (lixiviant test), a key milestone in further demonstrating the technical feasibility of Phoenix.

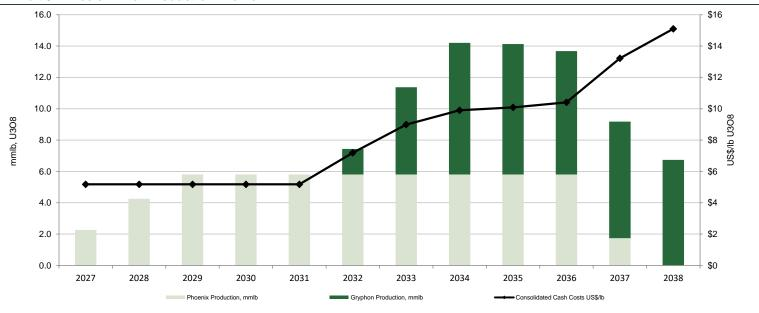
**2022 exploration budget released** – The company recently released its exploration budget, earmarking \$7.2mm for 2022 (Denison's share). Exploration remains focused on discovering high-grade, unconformity-hosted, ISR-amenable uranium deposits. Drilling high-priority targets in proximity to Wheeler River's planned infrastructure underpins the 6,700m of drilling planned at the project for 2022, with the focus concentrated on the M Zone and Gryphon South areas.

Denison maintains a strong balance sheet with \$71mm in working capital as of December 31, 2021. In addition, the company holds a strategic physical uranium investment of 2.5Mlbs valued at ~US\$127.5mm at current spot prices.



Equity Research March 8, 2022

# **Exhibit 5. Wheeler River Production Profile**



Source: Company, TDS

# **Valuation**

Denison is trading at 0.99x our 10%NAVPS estimate of \$2.10 (previously \$2.09) versus the base metal developers in our coverage universe at 0.81x. We also ascribe US\$5.50/lb to Denison mineral global resources.

Denison is also trading at an EV/lb of US\$6.47 (M+I+I) based on its total resources, compared to its peer average currently trading at an EV/lb multiple of US\$7.24.

# **Justification of Target Price**

Our \$2.25 target price is based on 1.1x our mining 10%NAVPS estimate and 1.0x our corporate adjustments weighted 100%.

# **Key Risks to Target Price**

Relative to the other companies in our equity coverage universe, we believe that an investment in Denison Mines is subject to a SPECULATIVE level of risk. Our recommendation is subject to forecast, financial, technical, political, and deposit-size risks. These include risks related to uranium prices; fuel cost; the governing fiscal and legislative regimes in the countries it operates in; the timing of key developments; market conditions; capital and operating costs; foreign exchange rates; resources; access to capital; operating parameters; permitting; environment; indigenous people; and staffing and key personnel retention. Denison's assets could be negatively affected by the ongoing restrictions to travel, social-distancing measures, and other challenges related to the COVID-19 pandemic.



2023E

**Equity Research** March 8, 2022

Realized Metal Prices & Costs

2023E

Exhibit 6.	Compan	y Snapshot
------------	--------	------------

Financial Data

Vanadium

Working Capital

i ilialiciai Data	2020A	20217	ZUZZL	2023L	Realized Metal i fices & Costs	2020A	20217	ZUZZL	ZUZJL
Average share price (C\$)	0.96	1.57	1.82	1.82	Uranium, U3O8 (US\$/lb)	29.52	35.24	50.00	55.00
Wt. Avg. S/O (mm)	637.5	783.7	812.4	812.4	Forex CAD to USD	0.74	0.80	0.80	0.81
EPS (f.d.) (C\$/sh)	(0.03)	(0.03)	(0.05)	(0.03)					
CFPS bf WC (C\$/sh)	(0.02)	(0.03)	(0.04)	(0.02)	Production and Sales	2020A	2021A	2022E	2023E
, , ,	, ,	, ,	, ,	, ,	Total U3O8 Production (000' lbs)	0	0	0	0
Income Statement (C\$mm)	2020A	2021A	2022E	2023E	• ` '				
Revenues	14.4	20.0	10.8	11.7	NAV Analysis				
Operating Costs	10.6	12.9	8.5	9.2		8% Dis	scount	10% D	iscount
Royalty	0.0	0.0	0.0	0.0		\$mm	\$/sh	\$mm	\$/sh
Depreciation	2.5	2.6	4.0	4.0	Mining Assets				
Exploration	9.0	20.0	27.6	20.0	McClean Mill Complex (22.5%)	50.0	0.06	50.0	0.06
Reclamation	0.0	0.0	0.0	0.0	Athabasca Basin Resources (22.5% to 60%)	786.9	0.95	786.9	0.95
G & A	3.3	4.3	7.9	5.0	Phoenix (95%)	643.6	0.78	514.3	0.62
Interest Expense	4.2	4.1	0.0	0.0	Gryphon (95%)	181.4	0.22	119.7	0.14
Unrealized Gains (losses) on Uranium	0.0	41.4	31.4	6.0	Hook-Carter Property	3.7	0.00	3.7	0.00
UnRealized Hedge Gain (loss)	0.0	0.0	0.0	0.0	Total Project NAV	1665.6	2.01	1474.6	1.78
					Other Tangible Assets				
EBITDA	(5.8)	28.5	(3.8)	(18.5)	Physical Uranium Holdings (12-month Forward)	170.5	0.21	170.5	0.21
EBIT	(8.2)	25.9	(7.8)	(22.5)	Investment - GoviEx	12.1	0.01	12.1	0.01
EBT	(12.5)	21.8	(7.8)	(22.5)	Skyharbour Resources	4.0	0.00	4.0	0.00
Taxes (recovery)	(0.9)	(2.0)	(2.3)	(6.7)	Total Other Assets	186.6	0.23	186.6	0.23
Effective tax rate	na	na	na	na	Corporate Adjustments				
Minority interest	-	-	-	-	Working Capital	70.5	0.09	70.5	0.09
Reported net earnings	(16.3)	19.0	(5.5)	(15.7)	Long Term Debt	0.0	-	0.0	-
Adjusted net earnings	(16.3)	(22.5)	(36.9)	(21.7)	In the Money Options/Warrants	10.9	0.01	10.9	0.01
EPS Reported (C\$/sh.)	(0.03)	0.02	(0.01)	(0.02)	Estimated Working Capital Changes	0.0	-	0.0	-
EPS (Adjusted) (C\$/sh.)	(0.03)	(0.03)	(0.05)	(0.03)	Estimated Debt Additions	0.0	-	0.0	-
					Total Corporate Adjustments	81.4	0.10	81.4	0.10
Revenues By Metal (C\$mm)	2020A	2021A	2022E	2023E	Total Net Asset Value C\$/sh.		2.33		2.10
Uranium/Tolling	3.6	3.2	3.6	4.5				•	

Cash Flow Statement (C\$mm)	2020A	2021A	2022E	2023E
Operating CF bf. ch. in WC	(13.2)	(21.0)	(34.5)	(20.2)
CF from operating activities	(13.5)	(21.2)	(34.5)	(20.2)
CF from financing activities	30.5	159.8	0.0	0.0
CF from investing activities	0.3	(99.0)	5.9	3.4
CAPEX	(0.3)	(1.2)	0.0	0.0
CFPS bf. ch. in WC (C\$/sh)	(0.02)	(0.03)	(0.04)	(0.02)

0.0

0.0

70.5

0.0

41.9

0.0

25.1

2020A

2021A

2022E

CFPS bf. ch. in WC (C\$/sh)	(0.02)	(0.03)	(0.04)	(0.02)	T
Balance Sheet (C\$mm)	2020A	2021A	2022E	2023E	-
Cash	25.0	64.0	35.4	18.6	_
Current assets	49.4	86.9	58.3	41.4	F
Total assets	320.7	510.3	503.2	485.0	
Current liabilities	11.8	16.4	16.4	16.4	
Long term debt	0.0	0.0	0.0	0.0	
Total liabilities	93.4	113.6	110.0	105.5	
Non Controlling Interest	0.0	0.0	0.0	0.0	

37.6

Shareholders' equity	227.3	396.7	393.2	377.5
ATHABASCA BASIN  100% Denison Denison operated JV Areva operated JV Cameco operated JV W Uranium mines and deposits Uranium mill	McArthur Mann Laken	Wheeler Rive	Westerns	Turkey Lake Wolly Eagle Pt. Leader Pt. Leade
South Dufferin	Crawford	Moore Lake	9	

291 1.50 65.9 12 1,854 2.57 15.0 16 588 1.57 17.2 4 Total Resources (all categories, M+I+I) 5,025 3.30 183 US\$ EV/lb Athabasca Basin and categories (M+I+I) \$6.47

**Tonnes** 

977

1,865

1,891

2020A

2021A

2022E

Grade

1.24

1.68

3.24

Interest Contained

mmlb

6

17

128

%

22.5

25.17

95.0

Resources

Millennium

Christie Lake

Asset

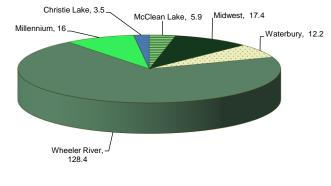
McClean Lake - Athabasca Basin

Wheeler River - Athabasca

Waterbury - Athabasca

Midwest Deposit -Athabasca Basin

# Resources by Asset (mm lb U3O8)



Source: Company, TD Securities Inc.

# **TD Securities Inc.**

# **Action Note**



Equity Research March 8, 2022

#### TD Securities Equity Research Disclosures

Company	Ticker	Disclosures
Denison Mines Corp.	DML-T	1, 2, 4

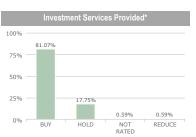
- 1. TD Securities Inc., TD Securities (USA) LLC or an affiliated company has managed or co-managed a public offering of securities within the last 12 months with respect to the subject company.
- 2. TD Securities Inc., TD Securities (USA) LLC or an affiliated company has received compensation for investment banking services within the last 12 months with respect to the subject company.
- 3. TD Securities Inc., TD Securities (USA) LLC or an affiliated company expects to receive compensation for investment banking services within the next three months with respect to the subject company.
- 4. TD Securities Inc. or TD Securities (USA) LLC has provided investment banking services within the last 12 months with respect to the subject company.
- 5. A long position in the securities of the subject company is held by the research analyst, by a member of the research analyst's household, or in an account over which the research analyst has discretion or control.
- 6. A short position in the securities of the subject company is held by the research analyst, by a member of the research analyst's household, or in an account over which the research analyst has discretion or control.
- 7. A long position in the derivative securities of the subject company is held by the research analyst, by a member of the research analyst's household, or in an account over which the research analyst has discretion or control.
- 8. A short position in the derivative securities of the subject company is held by the research analyst, by a member of the research analyst's household, or in an account over which the research analyst has discretion or control.
- 9. TD Securities Inc. and/or an affiliated company is a market maker, or is associated with the specialist that makes a market, in the securities of the subject company.
- 10. TD Securities Inc. and/or affiliated companies own 1% or more of the equity securities of the subject company.
- 11. A partner, director or officer of TD Securities Inc. or TD Securities (USA) LLC, or a research analyst involved in the preparation of this report has, during the preceding 12 months, provided services to the subject company for remuneration.
- 12. This security has Subordinate voting shares.
- 13. This security has Restricted voting shares.
- 14. This security has Non-voting shares.
- 15. This security has Variable voting shares.
- 16. This security has Limited voting shares.

### **Additional Important Disclosures**

#### **Price Graphs**

Full disclosures for all companies covered by TD Securities can be viewed at <a href="https://www.tdsresearch.com/equities/welcome.important.disclosure.action">https://www.tdsresearch.com/equities/welcome.important.disclosure.action</a> by TD Securities' institutional equity clients.





# Current as of: March 8, 2022

- ^ Percentage of subject companies under each rating category: BUY (covering ACTION LIST BUY, BUY and SPECULATIVE BUY ratings), HOLD, and REDUCE (covering TENDER and REDUCE ratings) and NOT RATED (covering UNDER REVIEW, SUSPENDED, and NOT RATED).
- \* Percentage of subject companies within each of the four categories (BUY, HOLD, REDUCE, and NOT RATED) for which TD Securities Inc. has provided investment banking services within the last 12 months.

## **Definition of Research Ratings**

ACTION LIST BUY: The stock's total return is expected to exceed a minimum of 15% (with higher thresholds for less liquid, more risky securities) over the next 12 months and it is a top pick in the Analyst's sector.

BUY: The stock's total return is expected to exceed a minimum of 10% (with higher thresholds for less liquid, more risky securities) over the next 12 months.

SPECULATIVE BUY: The stock's total return is expected to exceed a minimum of 30% over the next 12 months (with higher thresholds for less liquid securities); however, there is material event risk associated with the investment that could result in a significant loss.

# **TD Securities Inc.**

# **Action Note**



Equity Research March 8, 2022

HOLD: The stock's total return is expected to be between 0% and 10%, (with higher thresholds for less liquid, more risky securities) over the next 12 months.

TENDER: Investors are advised to tender their shares to a specific offer for the company's securities or to support a proposed combination reflecting our view that a superior offer is not forthcoming.

REDUCE: The stock's total return is expected to be negative over the next 12 months.

SUSPENDED: Due to evolving circumstances, we can no longer generate what we consider a defensible target price and rating at the current time.

UNDER REVIEW: Our rating is under review pending additional information and/or analysis. The prior rating should not be relied on.

NOT RATED: We do not currently produce a recommendation and a target price on this security.

Risk ratings are relative to other companies in the TD Securities Equity Research coverage universe. In order of increasing risk, our risk ratings are LOW, MEDIUM, HIGH, and SPECULATIVE. These risk ratings are not meant to be compared to ratings on other securities and asset classes outside our Equity Research coverage universe.

Overall Risk Rating in order of increasing risk: Low (6.5% of coverage universe), Medium (42.6%), High (42.6%), Speculative (8.3%)

#### Research Dissemination Policy

TD Securities makes its research products available in electronic and/or printed formats. If there are any subsequent material changes to the reports it publishes, TD Securities will as soon as practicable distribute such reports with the relevant changes to its institutional clients who are entitled to receive them. Entitled institutional clients may also receive our research via third-party platforms including, but not limited to, Bloomberg, FactSet, Refinitiv, and S&P Capital IQ. All research is available by password to entitled institutional clients at <a href="https://www.tdsresearch.com/equities">https://www.tdsresearch.com/equities</a>. TD Securities may also update proprietary models; these models may be obtained by entitled institutional clients by contacting the research analyst directly. There is no planned frequency of updates to these models.

#### **Analyst Certification**

Each analyst of TD Securities Inc. whose name appears on page 1 of this research report hereby certifies that (i) the recommendations and opinions expressed in the research report accurately reflect the research analyst's personal views about any and all of the securities or issuers discussed herein that are within the analyst's coverage universe and (ii) no part of the research analyst's compensation was, is, or will be, directly or indirectly, related to the provision of specific recommendations or views expressed by the research analyst in the research report.

#### Disclaimer

This material is for general informational purposes only and is not investment advice nor does it constitute an offer, recommendation or solicitation to buy or sell a particular financial instrument. It does not have regard to the specific investment objectives, financial situation, risk profile or the particular needs of any specific person who may receive this material. No representation is made that the information contained herein is accurate in all material respects, complete or up to date, nor that it has been independently verified by TD Securities. Recipients of this analysis or report are to contact the representative in their local jurisdiction with regards to any matters or questions arising from, or in connection with, the analysis or report.

Historic information regarding performance is not indicative of future results and investors should understand that statements regarding future prospects may not be realized. All investments entail risk, including potential loss of principal invested. Performance analysis is based on certain assumptions, the results of which may vary significantly depending on the modelling inputs assumed. This material, including all opinions, estimates and other information, constitute TD Securities' judgment as of the date hereof and is subject to change without notice. The price, value of and income from any of the securities mentioned in this material can fall as well as rise. Any market valuations contained herein are indicative values as of the time and date indicated. Such market valuations are believed to be reliable, but TD Securities does not warrant their completeness or accuracy. Different prices and/or valuations may be available elsewhere and TD Securities suggests that valuations from other sources be obtained for comparison purposes. Any price or valuation constitutes TD Securities' judgment and is subject to change without notice. Actual quotations could differ subject to market conditions and other factors.

TD Securities disclaims any and all liability relating to the information herein, including without limitation any express or implied representations or warranties for, statements contained in, and omissions from, the information. TD Securities is not liable for any errors or omissions in such information or for any loss or damage suffered, directly or indirectly, from the use of this information. TD Securities may have effected or may effect transactions for its own account in the securities described herein. No proposed customer or counterparty relationship is intended or implied between TD Securities and a recipient of this document.

TD Securities makes no representation as to any tax, accounting, legal or regulatory issues. Investors should seek their own legal, financial and tax advice regarding the appropriateness of investing in any securities or pursuing any strategies discussed herein. Investors should also carefully consider any risks involved. Any transaction entered into is in reliance only upon the investor's judgment as to financial, suitability and risk criteria. TD Securities does not hold itself out to be an advisor in these circumstances, nor do any of its representatives have the authority to do so.

The information contained herein is not intended for distribution to, or use by, any person in any jurisdiction where such distribution or use would be contrary to applicable law or regulation or which would subject TD Securities to additional licensing or registration requirements. It may not be copied, reproduced, posted, transmitted or redistributed in any form without the prior written consent of TD Securities.

If you would like to unsubscribe from our email distribution lists at any time, please contact your TD Securities Sales Contact. If you are located in Europe, Asia, Australia or New Zealand you may also unsubscribe by emailing us at <a href="mailto:Privacy.EAP@tdsecurities.com">Privacy.EAP@tdsecurities.com</a>.

For more information, refer to our Privacy Policy. https://www.tdsecurities.com/ca/en/privacy-security

#### Australia

If you receive this document and you are domiciled in Australia, please note that this report is intended to be issued for general information purposes only and distributed through Toronto Dominion (South East Asia) Limited ("TDSEA"). TDSEA does not hold itself out to be providing financial advice in these circumstances. TD Securities is a trademark and represents certain investment dealing and advisory activities of Toronto-Dominion Bank and its subsidiaries, including TDSEA. The Toronto-Dominion Bank is not an authorized deposit-taking or financial services institution in Australia. TDSEA is a holder of an Australian Financial Services Licence (528885) and is regulated in Australia by the Australian Securities and Investments Commission.

#### Canada

Canadian clients wishing to effect transactions in any security discussed herein should do so through a qualified salesperson of TD Securities Inc. TD Securities Inc. is a member of the Canadian Investor Protection Fund.

China, India, and South Korea

# **TD Securities Inc.**

# **Action Note**



Equity Research March 8, 2022

Insofar as the document is received by any persons in the People's Republic of China ("PRC"), India and South Korea, it is intended only to be issued to persons who have the relevant qualifications to engage in the investment activity mentioned in this document. The recipient is responsible for obtaining all relevant government regulatory approvals/licenses themselves, and represents and warrants to The Toronto-Dominion Bank that the recipient's investments in those securities do not violate any law or regulation, including, but not limited to, any relevant foreign exchange regulations and/or overseas investment regulations. The Toronto-Dominion Bank has a representative office in Shanghai, Mumbai and Seoul which should be contacted for any general enquiry related to The Toronto-Dominion Bank or its business. However, neither any of the Toronto-Dominion Bank offshore branches/subsidiaries nor its representative offices are permitted to conduct business within the borders of the PRC, India and South Korea. In locations in Asia where the Bank does not hold licenses to conduct business in financial services, it is not our intention to, and the information contained in this document should not be construed as, conducting any regulated financial activity, including dealing in, or the provision of advice in relation to, any regulated instrument or product. This publication is for general information only, without addressing any particular needs of any individual or entity, and should not be relied upon without obtaining specific advice in the context of specific circumstances.

#### Hong Kong SAR (China)

This document, which is intended to be issued in Hong Kong SAR (China) ("Hong Kong") only to Professional Investors within the meaning of the Securities and Futures Ordinance (the "SFO") and the Securities and Futures (Professional Investor) Rules made under the SFO, has been distributed through Toronto-Dominion Bank, Hong Kong Branch, which is regulated by the Hong Kong Monetary Authority and the Securities and Futures Commission.

#### Japan

For Japanese residents, please note that if you have received this document from The Toronto-Dominion Bank entities based outside Japan, it is being provided to qualified financial institutions ("QFI") only under a relevant exemption to the Financial Instruments and Exchange Act.

If you have received this document from TD Securities (Japan) Co., Ltd., it is being provided only to institutional investors. TD Securities (Japan) Co., Ltd. is regulated by the Financial Services Agency of Japan and is distributing this document in Japan as a Type 1 Financial Instruments Business Operator registered with the Kanto Local Finance Bureau under registration number, Kinsho 2992, and a member of Japan Securities Dealers Association.

#### New Zealand

The Toronto-Dominion Bank is not a "registered bank" in New Zealand under the Reserve Bank Act 1989.

#### Singapore

This report is distributed in Singapore by The Toronto-Dominion Bank, Singapore Branch, and recipients in Singapore of this report are to contact The Toronto-Dominion Bank, Singapore Branch in respect of any matters arising from, or in connection with, this report. The Toronto-Dominion Bank, Singapore Branch is regulated by the Monetary Authority of Singapore. Where this report is issued or promulgated in Singapore, it is only intended for distribution to a person who is an accredited investor, expert investor or institutional investor as defined in the Securities and Futures Act (Cap. 289), the Securities and Futures (Prescribed Specific Classes of Investors) Regulations 2005, or the Securities and Futures (Classes of Investors) Regulations 2018 issued by the Monetary Authority of Singapore.

#### United Kingdom and Europe

This document is prepared, issued or approved for issuance in the UK by TD Securities Limited and in Europe by TD Global Finance unlimited company in respect of investment business. The Toronto-Dominion Bank is authorised by the Prudential Regulation Authority and subject to regulation by the Financial Conduct Authority and limited regulation by the Prudential Regulation Authority. TD Global Finance unlimited company, trading as TD Securities, is regulated by the Central Bank of Ireland. Insofar as the document is issued in or to the United Kingdom, it is intended only to be issued to persons who (i) are persons falling within Article 19(5) ("Investment professional") of the Financial Services and Markets Act 2000 (Financial Promotion) Order 2005 (as amended, the "Financial Promotion Order"), (ii) are persons falling within Article 49(2)(a) to (d) ("High net worth companies, unincorporated associations, etc.") of the Financial Promotion Order, or (iii) are persons to whom an invitation or inducement to engage in investment activity (within the meaning of section 21 of the Financial Services and Markets Act 2000) in connection with the issue or sale of any securities may otherwise lawfully be communicated or caused to be communicated. Insofar as the document is issued in or to the European Union, it is intended only to be issued to persons categorised as 'Per Se Professional' or 'Eligible Counterparties' as defined in S.I. No 375 of 2017, European Union (Markets in Financial Instruments) Regulations 2017, Schedule 2. Clients in the United Kingdom wishing to effect transactions in any security discussed herein should do so through a qualified salesperson of TD Global Finance unlimited company. Insofar as the information in this report is issued in (i) the UK, it has been issued with the prior approval of TD Securities Limited and (ii) in Europe, it has been issued with the prior approval of TD Global Finance unlimited company. Article 20 Market Abuse Regulation 596/2014 ("MAR") requires market participants who pr

### United States

U.S. clients wishing to effect transactions in any security discussed herein must do so through a registered representative of TD Securities (USA) LLC.

TD Securities is a trademark of The Toronto-Dominion Bank and represents TD Securities Inc., TD Securities (USA) LLC and TD Securities Limited and certain investment and corporate banking activities of The Toronto-Dominion Bank and its subsidiaries.

© Copyright 2022 The Toronto-Dominion Bank. All rights reserved.

Full disclosures for all companies covered by TD Securities can be viewed at <a href="https://www.tdsresearch.com/equities/welcome.important.disclosure.action">https://www.tdsresearch.com/equities/welcome.important.disclosure.action</a>