



Equity Research

Metals & Minerals

Denison Mines Corp.

(DML-T) C\$1.70

Uranium Market & Phoenix Development Continue to Build Momentum

Craig Hutchison, P. Eng

Nicholas Clarke, CFA (Associate)

Event

We have made some adjustments to our estimates for Denison, including rolling forward our estimates one quarter.

Impact: NEUTRAL

- We expect Denison to be active on a number of fronts in 2022, aimed at advancing and de-risking its flagship Phoenix project at Wheeler River. With respect to permitting, we expect the company to complete its draft Environment Impact Statement this year as part of the Environmental Assessment process. We also expect the company to begin the licensing process for the project. The company is planning to build off its successful in-situ-recovery (ISR) field tests in 2021 with a lixiviant test in 2022 to further demonstrate the proof of concept. Results from the field-test will be used to complete the feasibility study, anticipated later this year or early next.
- Exploration will also be a focus for the company We expect the company to provide an update on its 2022 plans in the coming weeks, with a focus on Wheeler River, along with other regional targets. We are currently modelling an exploration budget of \$16mm in 2022. The company is well-capitalized to fund its development plans, in our view, with an estimated \$64mm in working capital at year-end 2021.
- The uranium market kicked off the year with the European Commission announcing on December 31 that it is planning to classify nuclear power as a sustainable energy source under a green labelling system known as the "taxonomy for sustainable finance". If approved, this would help support investment in new nuclear plants in the EU for the next two decades. It could also provide support for investment in the uranium equities, including Denison, through ESG funds, which may have been previously hesitant or unable to own uranium equities.

TD Investment Conclusion

We have trimmed our target price for Denison to \$2.25 from \$2.40 and are maintaining our HOLD recommendation. Following an active 2021 on the financing front, Denison is well-positioned financially to deliver on a number of key development initiatives at Wheeler River. In our view, the completion of the FS and a continued improvement in uranium market sentiment are the two key catalysts for Denison in 2022.

Recommendation:	HOLD
Risk:	SPECULATIVE
12-Month Target Price:	C\$2.25 ↓ <i>Prior:</i> C\$2.40
12-Month Dividend (Est.):	C\$0.00
12-Month Total Return:	32.4%

52-Week Range \$0.79 - \$2.65 Mkt Cap (f.d.) (\$mm) \$1,406.8 EV (\$mm) \$1,409.6 Current Dividend \$0.00 Dividend Yield 0.0%	Market Data (C\$)	
Mkt Cap (f.d.) (\$mm) \$1,406.8 EV (\$mm) \$1,409.6 Current Dividend \$0.00 Dividend Yield 0.0%	Current Price	C\$1.70
EV (\$mm) \$1,409.6 Current Dividend \$0.00 Dividend Yield 0.0%	52-Week Range	\$0.79 - \$2.65
Current Dividend \$0.00 Dividend Yield 0.0%	Mkt Cap (f.d.) (\$mm)	\$1,406.8
Dividend Yield 0.0%	EV (\$mm)	\$1,409.6
	Current Dividend	\$0.00
Avg. Daily Trading Vol. 8,568,535	Dividend Yield	0.0%
	Avg. Daily Trading Vol.	8,568,535

Financial Data (C\$)	
Fiscal Y-E	December
Shares O/S (f.d)(mm)	827.5
Float Shares (mm)	807.4
NAVPS	\$2.09
Working Cap (\$mm)	\$64.1

Estimates (C\$)				
Year	2019A	2020A	2021E	2022E
EPS (f.d.)	(0.03)	(0.03)	(0.04)	(0.03)
EPS (f.d.) (old)	-	-	(0.06)	(0.01)

EPS (I.d.) Quarterly Estimates (Ca)								
Year	2019A	2020A	2021E	2022E				
Q1	(0.01)	(0.01)	(0.01)	(0.01)				
Q2	(0.01)	0.00	(0.01)	(0.01)				
Q3	(0.01)	(0.01)	0.00	(0.01)				
Q4	0.00	(0.01)	(0.01)	(0.01)				

Supplemental Data				
Year	2019A	2020A	2021E	2022E
U3O8 (US\$/lb)	26	30	35	50

All figures in C\$, unless otherwise specified



Company Profile

Denison Mines Corp. has a diversified portfolio of uranium assets, including an interest in the McClean Lake milling operation; development projects; an environmental management division; and exploration properties located in Canada's Athabasca Basin



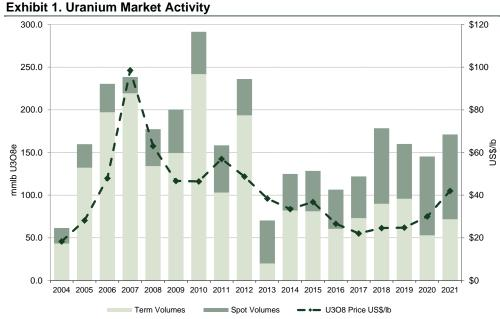
Equity Research January 14, 2022

Outlook

Uranium coming off a very strong year — The Ux Consulting weekly spot price indicator ended 2021 at US\$42.00/lb, +40% over the course of the year. Total spot-market volume of ~99.4mmlbs was the highest annual volume on record. Between fund-buying, producer purchases, purchases by pre-development uranium companies, including Denison, and the activities of the Sprott Physical Uranium Trust, we estimate that between 55–60mmlbs of uranium have been removed from the market this year, a large portion of which is permanently sequestered.

Although still early, we believe that a uranium contracting cycle appears to be underway, with fund-buying in the spot market pushing utilities into the term market. Increasing price volatility, tightening supply in the spot market, and an increasing realization that long-term supply is under threat are all contributing to nuclear utilities becoming more concerned about security of supply.

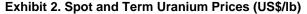
We continue to forecast an average uranium price of US\$50/lb in 2022, increasing to US\$55/lb in 2023. Our long-term (≥2024) incentive price of US\$55/lb is also unchanged.

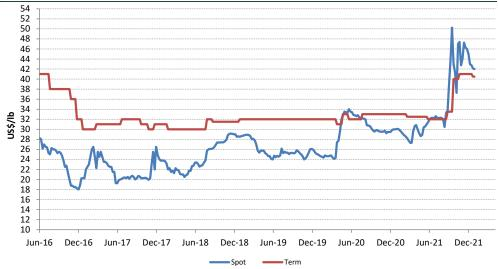


Source: UxC, TD Securities Inc.



Equity Research January 14, 2022





Source: UxC, TD Securities Inc.

EIS submission targeted for 2022 — We expect Denison to submit a draft Environmental Impact Study for the Phoenix project in 2022. This will initiate the Federal and Provincial regulatory body review process, during which the Canadian Nuclear Safety Commission and Ministry of Environment will conduct an Environmental Assessment (EA). In addition, we expect the company to start the licensing application process in 2022.

2022 in-situ recovery field test work — In 2021, Denison completed a successful field test program, which was designed to de-risk Phoenix by increasing confidence in the application of the ISR mining method. The company expects to build off the success in 2021 with a lixiviant test (acid injection) planned for 2022. The lixiviant test will need to be permitted, and data from the field work will be used to support the feasibility study.

Feasibility study expected in late-2022 or early-2023 — As a reminder, in September 2021, the company announced the selection of Wood PLC to complete a feasibility study for Phoenix. The FS will reflect the change in mine design from the 'freeze-dome' configuration modelled in the 2018 pre-feasibility study to a phased or modular freeze-wall approach. The feasibility study will also model the decision to increase the ISR mining head grade to 15 g/L (10g/L in PFS), which should reduce capital and operating costs associated with the processing plant. Lastly, the FS should incorporate an updated resource estimate based on drilling conducted since 2018.

Exploration to remain a key focus for the company in 2022. We expect results from the company's 2021 drill program (6,500m) in Q1/22, along with details of its planned 2022 exploration program. We expect the company to complete a combination of regional exploration surrounding Wheeler River along with other targets within its portfolio.

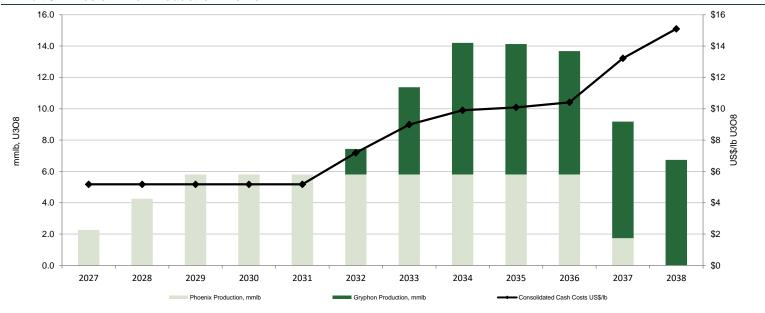
We have rolled forward our valuation one quarter to Q1/22 and have updated our estimates to reflect our estimated 2021 year-end balance-sheet assumptions.

Denison maintains a strong balance sheet, with \$71mm in working capital as of September 30, 2021. In addition, the company holds a strategic physical uranium investment of 2.3Mlbs valued at ~US\$100mm at current spot prices.



Equity Research January 14, 2022

Exhibit 3. Wheeler River Production Profile



Source: Company, TD Securities Inc.

Valuation

Denison is trading at 0.81x our 10%NAVPS estimate of \$2.09 (previously \$2.20) versus the base metal developers in our coverage universe at 0.87x. We also ascribe US\$5.50/lb (previously US\$6.00/lb) to Denison mineral global resources.

Denison is trading at an EV/lb of US\$5.67 (M+I+I) based on its total resources, compared with its peer average currently trading at an EV/lb multiple of US\$5.55.

Justification of Target Price

Our \$2.25 target price is based on 1.1x our mining 10%NAVPS estimate and 1.0x our corporate adjustments weighted 100%.

Key Risks to Target Price

Relative to the other companies in our equity coverage universe, we believe that an investment in Denison Mines is subject to a SPECULATIVE level of risk. Our recommendation is subject to forecast, financial, technical, political, and deposit-size risks. These include risks related to uranium prices; fuel cost; the governing fiscal and legislative regimes in the countries it operates in; the timing of key developments; market conditions; capital and operating costs; foreign exchange rates; resources; access to capital; operating parameters; permitting; environment; indigenous people; and staffing and key personnel retention. Denison's assets could be negatively affected by the ongoing restrictions to travel, social-distancing measures, and other challenges related to the COVID-19 pandemic.



2022E

50.00

0.80

Equity Research January 14, 2022

Exhibit 4.	Company	Snapshot
------------	---------	----------

Financial Data	2019A	2020A	2021E	2022E	Realized Metal Prices & Costs
Average share price (C\$)	0.59	0.96	1.57	1.70	Uranium, U3O8 (US\$/lb)
Wt. Avg. S/O (mm)	592.6	637.5	743.2	807.4	Forex CAD to USD
EPS (f.d.) (C\$/sh)	(0.03)	(0.03)	(0.04)	(0.03)	
CFPS bf WC (C\$/sh)	(0.04)	(0.02)	(0.03)	(0.03)	Production and Sales
					Total U3O8 Production (000' lbs)
Income Statement (C\$mm)	2019A	2020A	2021E	2022E	_
Revenues	15.5	14.4	19.8	14.4	NAV Analysis
Operating Costs	14.4	10.6	12.8	11.6	
Royalty	0.0	0.0	0.0	0.0	
Depreciation	3.7	2.5	3.7	4.0	Mining Assets
Exploration	15.2	9.0	20.7	16.0	McClean Mill Complex (22.5%)
Reclamation	0.0	0.0	0.0	0.0	Athabasca Basin Resources (22.5
G & A	2.6	3.3	4.5	4.0	Phoenix (95%)
Interest Expense	4.1	4.2	4.1	0.0	Gryphon (95%)
Realized Hedge Gain (loss)	0.0	0.0	0.0	0.0	Hook-Carter Property
UnRealized Hedge Gain (loss)	0.0	0.0	0.0	0.0	Total Project NAV
Other	1.0	(1.9)	42.8	22.2	Other Tangible Assets
EBITDA	(10.7)	(5.8)	27.0	5.0	Physical Uranium Holdings (12-mo
EBIT	(14.4)	(8.2)	23.4	1.0	Investment - GoviEx
EBT	(18.5)	(12.5)	19.3	1.0	Skyharbour Resources
Taxes (recovery)	(5.4)	(0.9)	(2.5)	0.3	Total Other Assets
Effective tax rate	na	na	na	30%	Corporate Adjustments
Minority interest	-	-	-	-	Working Capital
Reported net earnings	(18.1)	(16.3)	19.3	0.7	Long Term Debt
Adjusted net earnings	(18.1)	(16.3)	(28.6)	(21.5)	In the Money Options/Warrants
EPS Reported (C\$/sh.)	(0.03)	(0.03)	0.03	0.00	Estimated Working Capital Chang
EPS (Adjusted) (C\$/sh.)	(0.03)	(0.03)	(0.04)	(0.03)	Estimated Debt Additions
					Total Corporate Adjustments
Revenues By Metal (C\$mm)	2019A	2020A	2021E	2022E	Total Net Asset Value C\$/sh.
Uranium/Tolling	4.2	3.6	2.9	5.4	-
Vanadium	0.0	0.0	0.0	0.0	
					Asset
Cash Flow Statement (C\$mm)	2019A	2020A	2021E	2022E	McClean Lake - Athabasca Basin
Operating CF bf. ch. in WC	(21.1)	(13.2)	(21.4)	(22.9)	Midwest Deposit -Athabasca Basi
CF from operating activities	(18.8)	(13.5)	(21.6)	(22.9)	Wheeler River - Athabasca
CF from financing activities	4.7	30.5	151.7	0.0	Waterbury - Athabasca
CF from investing activities	(0.9)	0.3	(94.8)	0.0	Millennium
CAPEX	(0.9)	(0.3)	(0.4)	0.0	Christie Lake
CFPS bf. ch. in WC (C\$/sh)	(0.04)	(0.02)	(0.03)	(0.03)	Total Resources (all categories,
Balance Sheet (C\$mm)	2019A	2020A	2021E	2022E	_
Cash	8.2	25.0	59.8	36.9	_
Current assets	16.5	49.4	78.9	56.0	Resources
Total assets	300.0	320.7	506.3	501.5	-
O	440	44.0	44.0	44.0	

Production and Sales	2019A	2020A	2021E	2022E
Total U3O8 Production (000' lbs)	0	0	0	0
NAV Analysis				
	8% Dis	scount	10% D	iscount
	\$mm	\$/sh	\$mm	\$/sh
Mining Assets				
McClean Mill Complex (22.5%)	50.0	0.06	50.0	0.06
Athabasca Basin Resources (22.5% to 60%)	786.9	0.95	786.9	0.95
Phoenix (95%)	643.6	0.78	514.3	0.62
Gryphon (95%)	181.4	0.22	119.7	0.14
Hook-Carter Property	3.7	0.00	3.7	0.00
Total Project NAV	1665.6	2.01	1474.6	1.78
Other Tangible Assets			1	

2019A

25.94

0.75

2020A

29.52

0.74

2021E

35.24

0.80

	\$mm	\$/sh	\$mm	\$/sh
Mining Assets				
McClean Mill Complex (22.5%)	50.0	0.06	50.0	0.06
Athabasca Basin Resources (22.5% to 60%)	786.9	0.95	786.9	0.95
Phoenix (95%)	643.6	0.78	514.3	0.62
Gryphon (95%)	181.4	0.22	119.7	0.14
Hook-Carter Property	3.7	0.00	3.7	0.00
Total Project NAV	1665.6	2.01	1474.6	1.78
Other Tangible Assets				
Physical Uranium Holdings (12-month Forward)	163.6	0.20	163.6	0.20
Investment - GoviEx	12.1	0.01	12.1	0.01
Skyharbour Resources	4.0	0.00	4.0	0.00
Total Other Assets	179.7	0.22	179.7	0.22
Corporate Adjustments				
Working Capital	64.1	0.08	64.1	0.08
Long Term Debt	0.0	-	0.0	-
In the Money Options/Warrants	11.7	0.01	11.7	0.01
Estimated Working Capital Changes	0.0	-	0.0	-
Estimated Debt Additions	0.0	-	0.0	-
Total Corporate Adjustments	75.7	0.09	75.7	0.09
Total Net Asset Value C\$/sh.		2.32		2.09
		2.02		2.00

Tonnes	Grade	Interest	Contained
kt	%	%	mmlb
977	1.24	22.5	6
1,865	1.68	25.17	17
1,891	3.24	95.0	128
291	1.50	65.9	12
1,854	2.57	15.0	16
588	1.57	17.2	4
5,025	3.30		183
	977 1,865 1,891 291 1,854 588	kt % 977 1.24 1,865 1.68 1,891 3.24 291 1.50 1,854 2.57 588 1.57	kt % % 977 1.24 22.5 1,865 1.68 25.17 1,891 3.24 95.0 291 1.50 65.9 1,854 2.57 15.0 588 1.57 17.2

US\$ EV/lb Athabasca Basin and categories (M+I+I)	\$5.67	
_		

ATHABASCA BASIN 100% Denison Denison operated JV Areva operated JV Cameco operated JV South Dufferin

14.9

0.0

89.8

0.0

1.6

210.1

11.8

0.0

93.4

0.0

37.6

227.3

14.8

0.0

118.3

0.0

64.1

388.0

14.8

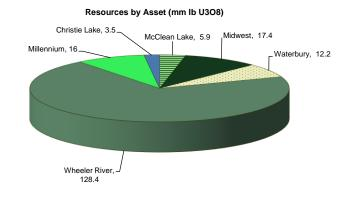
0.0

112.9

0.0

41.2

388.7



Source: Company, TD Securities Inc.

Current liabilities

Long term debt

Total liabilities

Working Capital

Shareholders' equity

Non Controlling Interest

TD Securities Inc.

Action Note



Equity Research January 14, 2022

TD Securities Equity Research Disclosures

Company	Ticker	Disclosures	
Denison Mines Corp.	DML-T	1, 2, 4	

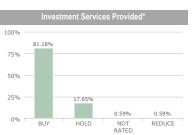
- 1. TD Securities Inc., TD Securities (USA) LLC or an affiliated company has managed or co-managed a public offering of securities within the last 12 months with respect to the subject company.
- 2. TD Securities Inc., TD Securities (USA) LLC or an affiliated company has received compensation for investment banking services within the last 12 months with respect to the subject company.
- 3. TD Securities Inc., TD Securities (USA) LLC or an affiliated company expects to receive compensation for investment banking services within the next three months with respect to the subject company.
- 4. TD Securities Inc. or TD Securities (USA) LLC has provided investment banking services within the last 12 months with respect to the subject company.
- 5. A long position in the securities of the subject company is held by the research analyst, by a member of the research analyst's household, or in an account over which the research analyst has discretion or control.
- 6. A short position in the securities of the subject company is held by the research analyst, by a member of the research analyst's household, or in an account over which the research analyst has discretion or control.
- 7. A long position in the derivative securities of the subject company is held by the research analyst, by a member of the research analyst's household, or in an account over which the research analyst has discretion or control.
- 8. A short position in the derivative securities of the subject company is held by the research analyst, by a member of the research analyst's household, or in an account over which the research analyst has discretion or control.
- 9. TD Securities Inc. and/or an affiliated company is a market maker, or is associated with the specialist that makes a market, in the securities of the subject company.
- 10. TD Securities Inc. and/or affiliated companies own 1% or more of the equity securities of the subject company.
- 11. A partner, director or officer of TD Securities Inc. or TD Securities (USA) LLC, or a research analyst involved in the preparation of this report has, during the preceding 12 months, provided services to the subject company for remuneration.
- 12. This security has Subordinate voting shares.
- 13. This security has Restricted voting shares.
- 14. This security has Non-voting shares.
- 15. This security has Variable voting shares.
- 16. This security has Limited voting shares.

Additional Important Disclosures

Price Graphs

Full disclosures for all companies covered by TD Securities can be viewed at https://www.tdsresearch.com/equities/welcome.important.disclosure.action by TD Securities' institutional equity clients.





Current as of: January 14, 2022

- ^ Percentage of subject companies under each rating category: BUY (covering ACTION LIST BUY, BUY and SPECULATIVE BUY ratings), HOLD, and REDUCE (covering TENDER and REDUCE ratings) and NOT RATED (covering UNDER REVIEW, SUSPENDED, and NOT RATED).
- * Percentage of subject companies within each of the four categories (BUY, HOLD, REDUCE, and NOT RATED) for which TD Securities Inc. has provided investment banking services within the last 12 months.

Definition of Research Ratings

ACTION LIST BUY: The stock's total return is expected to exceed a minimum of 15% (with higher thresholds for less liquid, more risky securities) over the next 12 months and it is a top pick in the Analyst's sector.

BUY: The stock's total return is expected to exceed a minimum of 10% (with higher thresholds for less liquid, more risky securities) over the next 12 months.

SPECULATIVE BUY: The stock's total return is expected to exceed a minimum of 30% over the next 12 months (with higher thresholds for less liquid securities); however, there is material event risk associated with the investment that could result in a significant loss.

TD Securities Inc.

Action Note



Equity Research January 14, 2022

HOLD: The stock's total return is expected to be between 0% and 10%, (with higher thresholds for less liquid, more risky securities) over the next 12 months.

TENDER: Investors are advised to tender their shares to a specific offer for the company's securities or to support a proposed combination reflecting our view that a superior offer is not forthcoming.

REDUCE: The stock's total return is expected to be negative over the next 12 months.

SUSPENDED: Due to evolving circumstances, we can no longer generate what we consider a defensible target price and rating at the current time.

UNDER REVIEW: Our rating is under review pending additional information and/or analysis. The prior rating should not be relied on.

NOT RATED: We do not currently produce a recommendation and a target price on this security.

Risk ratings are relative to other companies in the TD Securities Equity Research coverage universe. In order of increasing risk, our risk ratings are LOW, MEDIUM, HIGH, and SPECULATIVE. These risk ratings are not meant to be compared to ratings on other securities and asset classes outside our Equity Research coverage universe.

Overall Risk Rating in order of increasing risk: Low (6.6% of coverage universe), Medium (42.3%), High (43.2%), Speculative (7.8%)

Research Dissemination Policy

TD Securities makes its research products available in electronic and/or printed formats. If there are any subsequent material changes to the reports it publishes, TD Securities will as soon as practicable distribute such reports with the relevant changes to its institutional clients who are entitled to receive them. Entitled institutional clients may also receive our research via third-party platforms including, but not limited to, Bloomberg, FactSet, Refinitiv, and S&P Capital IQ. All research is available by password to entitled institutional clients at https://www.tdsresearch.com/equities. TD Securities may also update proprietary models; these models may be obtained by entitled institutional clients by contacting the research analyst directly. There is no planned frequency of updates to these models.

Analyst Certification

Each analyst of TD Securities Inc. whose name appears on page 1 of this research report hereby certifies that (i) the recommendations and opinions expressed in the research report accurately reflect the research analyst's personal views about any and all of the securities or issuers discussed herein that are within the analyst's coverage universe and (ii) no part of the research analyst's compensation was, is, or will be, directly or indirectly, related to the provision of specific recommendations or views expressed by the research analyst in the research report.

Disclaimer

This material is for general informational purposes only and is not investment advice nor does it constitute an offer, recommendation or solicitation to buy or sell a particular financial instrument. It does not have regard to the specific investment objectives, financial situation, risk profile or the particular needs of any specific person who may receive this material. No representation is made that the information contained herein is accurate in all material respects, complete or up to date, nor that it has been independently verified by TD Securities. Recipients of this analysis or report are to contact the representative in their local jurisdiction with regards to any matters or questions arising from, or in connection with, the analysis or report.

Historic information regarding performance is not indicative of future results and investors should understand that statements regarding future prospects may not be realized. All investments entail risk, including potential loss of principal invested. Performance analysis is based on certain assumptions, the results of which may vary significantly depending on the modelling inputs assumed. This material, including all opinions, estimates and other information, constitute TD Securities' judgment as of the date hereof and is subject to change without notice. The price, value of and income from any of the securities mentioned in this material can fall as well as rise. Any market valuations contained herein are indicative values as of the time and date indicated. Such market valuations are believed to be reliable, but TD Securities does not warrant their completeness or accuracy. Different prices and/or valuations may be available elsewhere and TD Securities suggests that valuations from other sources be obtained for comparison purposes. Any price or valuation constitutes TD Securities' judgment and is subject to change without notice. Actual quotations could differ subject to market conditions and other factors.

TD Securities disclaims any and all liability relating to the information herein, including without limitation any express or implied representations or warranties for, statements contained in, and omissions from, the information. TD Securities is not liable for any errors or omissions in such information or for any loss or damage suffered, directly or indirectly, from the use of this information. TD Securities may have effected or may effect transactions for its own account in the securities described herein. No proposed customer or counterparty relationship is intended or implied between TD Securities and a recipient of this document.

TD Securities makes no representation as to any tax, accounting, legal or regulatory issues. Investors should seek their own legal, financial and tax advice regarding the appropriateness of investing in any securities or pursuing any strategies discussed herein. Investors should also carefully consider any risks involved. Any transaction entered into is in reliance only upon the investor's judgment as to financial, suitability and risk criteria. TD Securities does not hold itself out to be an advisor in these circumstances, nor do any of its representatives have the authority to do so.

The information contained herein is not intended for distribution to, or use by, any person in any jurisdiction where such distribution or use would be contrary to applicable law or regulation or which would subject TD Securities to additional licensing or registration requirements. It may not be copied, reproduced, posted, transmitted or redistributed in any form without the prior written consent of TD Securities.

If you would like to unsubscribe from our email distribution lists at any time, please contact your TD Securities Sales Contact. If you are located in Europe, Asia, Australia or New Zealand you may also unsubscribe by emailing us at Privacy.EAP@tdsecurities.com.

For more information, refer to our Privacy Policy. https://www.tdsecurities.com/ca/en/privacy-security

Australia

If you receive this document and you are domiciled in Australia, please note that this report is intended to be issued for general information purposes only and distributed through Toronto Dominion (South East Asia) Limited ("TDSEA"). TDSEA does not hold itself out to be providing financial advice in these circumstances. TD Securities is a trademark and represents certain investment dealing and advisory activities of Toronto-Dominion Bank and its subsidiaries, including TDSEA. The Toronto-Dominion Bank is not an authorized deposit-taking or financial services institution in Australia. TDSEA is a holder of an Australian Financial Services Licence (528885) and is regulated in Australia by the Australian Securities and Investments Commission.

Canada

Canadian clients wishing to effect transactions in any security discussed herein should do so through a qualified salesperson of TD Securities Inc. TD Securities Inc. is a member of the Canadian Investor Protection Fund.

China, India, and South Korea

TD Securities Inc.

Action Note



Equity Research January 14, 2022

Insofar as the document is received by any persons in the People's Republic of China ("PRC"), India and South Korea, it is intended only to be issued to persons who have the relevant qualifications to engage in the investment activity mentioned in this document. The recipient is responsible for obtaining all relevant government regulatory approvals/licenses themselves, and represents and warrants to The Toronto-Dominion Bank that the recipient's investments in those securities do not violate any law or regulation, including, but not limited to, any relevant foreign exchange regulations and/or overseas investment regulations. The Toronto-Dominion Bank has a representative office in Shanghai, Mumbai and Seoul which should be contacted for any general enquiry related to The Toronto-Dominion Bank or its business. However, neither any of the Toronto-Dominion Bank offshore branches/subsidiaries nor its representative offices are permitted to conduct business within the borders of the PRC, India and South Korea. In locations in Asia where the Bank does not hold licenses to conduct business in financial services, it is not our intention to, and the information contained in this document should not be construed as, conducting any regulated financial activity, including dealing in, or the provision of advice in relation to, any regulated instrument or product. This publication is for general information only, without addressing any particular needs of any individual or entity, and should not be relied upon without obtaining specific advice in the context of specific circumstances.

Hong Kong SAR (China)

This document, which is intended to be issued in Hong Kong SAR (China) ("Hong Kong") only to Professional Investors within the meaning of the Securities and Futures Ordinance (the "SFO") and the Securities and Futures (Professional Investor) Rules made under the SFO, has been distributed through Toronto-Dominion Bank, Hong Kong Branch, which is regulated by the Hong Kong Monetary Authority and the Securities and Futures Commission.

Japan

For Japanese residents, please note that if you have received this document from The Toronto-Dominion Bank entities based outside Japan, it is being provided to qualified financial institutions ("QFI") only under a relevant exemption to the Financial Instruments and Exchange Act.

If you have received this document from TD Securities (Japan) Co., Ltd., it is being provided only to institutional investors. TD Securities (Japan) Co., Ltd. is regulated by the Financial Services Agency of Japan and is distributing this document in Japan as a Type 1 Financial Instruments Business Operator registered with the Kanto Local Finance Bureau under registration number, Kinsho 2992, and a member of Japan Securities Dealers Association.

New Zealand

The Toronto-Dominion Bank is not a "registered bank" in New Zealand under the Reserve Bank Act 1989.

Singapore

This report is distributed in Singapore by The Toronto-Dominion Bank, Singapore Branch, and recipients in Singapore of this report are to contact The Toronto-Dominion Bank, Singapore Branch in respect of any matters arising from, or in connection with, this report. The Toronto-Dominion Bank, Singapore Branch is regulated by the Monetary Authority of Singapore. Where this report is issued or promulgated in Singapore, it is only intended for distribution to a person who is an accredited investor, expert investor or institutional investor as defined in the Securities and Futures Act (Cap. 289), the Securities and Futures (Prescribed Specific Classes of Investors) Regulations 2005, or the Securities and Futures (Classes of Investors) Regulations 2018 issued by the Monetary Authority of Singapore.

United Kingdom and Europe

This document is prepared, issued or approved for issuance in the UK by TD Securities Limited and in Europe by TD Global Finance unlimited company in respect of investment business. The Toronto-Dominion Bank is authorised by the Prudential Regulation Authority and subject to regulation by the Financial Conduct Authority and limited regulation by the Prudential Regulation Authority. TD Global Finance unlimited company, trading as TD Securities, is regulated by the Central Bank of Ireland. Insofar as the document is issued in or to the United Kingdom, it is intended only to be issued to persons who (i) are persons falling within Article 19(5) ("Investment professional") of the Financial Services and Markets Act 2000 (Financial Promotion) Order 2005 (as amended, the "Financial Promotion Order"), (ii) are persons falling within Article 49(2)(a) to (d) ("High net worth companies, unincorporated associations, etc.") of the Financial Promotion Order, or (iii) are persons to whom an invitation or inducement to engage in investment activity (within the meaning of section 21 of the Financial Services and Markets Act 2000) in connection with the issue or sale of any securities may otherwise lawfully be communicated or caused to be communicated. Insofar as the document is issued in or to the European Union, it is intended only to be issued to persons categorised as 'Per Se Professional' or 'Eligible Counterparties' as defined in S.I. No 375 of 2017, European Union (Markets in Financial Instruments) Regulations 2017, Schedule 2. Clients in the United Kingdom wishing to effect transactions in any security discussed herein should do so through a qualified salesperson of TD Global Finance unlimited company. Insofar as the information in this report is issued in (i) the UK, it has been issued with the prior approval of TD Securities Limited and (ii) in Europe, it has been issued with the prior approval of TD Global Finance unlimited company. Article 20 Market Abuse Regulation 596/2014 ("MAR") requires market participants who pr

United States

U.S. clients wishing to effect transactions in any security discussed herein must do so through a registered representative of TD Securities (USA) LLC.

TD Securities is a trademark of The Toronto-Dominion Bank and represents TD Securities Inc., TD Securities (USA) LLC and TD Securities Limited and certain investment and corporate banking activities of The Toronto-Dominion Bank and its subsidiaries.

© Copyright 2022 The Toronto-Dominion Bank. All rights reserved.

Full disclosures for all companies covered by TD Securities can be viewed at https://www.tdsresearch.com/equities/welcome.important.disclosure.action