



Equity Research August 13, 2021

Metals & Minerals

Denison Mines Corp.

(DML-T) C\$1.35

Corporate Update to Reflect JCU Acquisition

Craig Hutchison, P. Eng

Nicholas Clarke, (Associate)

Event

We have updated our estimates to reflect the company's Q2/21 results along with the close of the JCU Exploration Company Limited (JCU) acquisition, which increased its effective position in Wheeler River to 95%.

Impact: SLIGHTLY POSITIVE

- JCU acquisition On August 3, Denison closed the previously announced acquisition of a 50% interest in JCU Exploration Company Limited (JCU) for cash consideration of \$20.5mm. Following the transaction, Denison has consolidated a 95% effective interest in its flagship Wheeler River project, up from 90% previously. In addition, Denison has acquired a 15.0% interest in Cameco's majority-controlled Millennium project, along with a 17.2% interest in the Christie Lake development project.
- Balance sheet remains strong Denison ended Q2/21 with cash of \$84.9mm along with \$91.5mm in physical uranium holdings held as a long-term investment. Denison updated its 2021 budget calling for total forecasted cash outflow of \$22.7mm, excluding the JCU payment. A total of \$14.5mm of expenses have been incurred through H1/21. We believe Denison is well capitalized through 2022 to meet its current commitments.
- Work continues to progress on its Wheeler River Field Test Program Denison recently announced it has completed the installation of five new commercial scale wells in a five-spot 'test pattern' located on the Phase 1 area of the Phoenix deposit. Following the completion of the 'test pattern' the company plans to conduct multi-day pump and injection tests to assess the deposit's permeability. In addition, metallurgical work on Phase 1 has suggested that uranium can be consistently recovered at concentrations that are 50% higher than previously modeled in the 2018 pre-feasibility study. The net benefit could reduce overall operating costs and initial capex associated with the processing plant.

TD Investment Conclusion

We are increasing our target price to \$1.65 from \$1.55 and maintaining our HOLD rating. Overall, we view the additional consolidation of the company's Wheeler River project positively, and we have updated our estimates accordingly. Among the key catalysts for the company is the completion of a feasibility study and submission of a draft Environmental Impact Assessment. No specific timing was provided on the EIS or FS; however, we assume early to mid-2022.

Recommendation:	HOLD
Risk:	SPECULATIVE
12-Month Target Price:	C\$1.65 ↑ <i>Prior:</i> C\$1.55
12-Month Dividend (Est.):	C\$0.00
12-Month Total Return:	22.2%

Market Data (C\$)	
Current Price	C\$1.35
52-Week Range	\$0.40 - \$2.29
Mkt Cap (f.d.) (\$mm)	\$1,115.0
EV (\$mm)	\$1,002.9
Current Dividend	\$0.00
Dividend Yield	0.0%
Avg. Daily Trading Vol.	4,237,252
Financial Data (CC)	

Financial Data (C\$)	
Fiscal Y-E	December
Shares O/S (f.d)(mm)	825.9
Float Shares (mm)	805.7
NAVPS	\$1.84
Working Cap (\$mm)	\$92.3
NAVPS	\$1.84

Estimates (C\$)				
Year	2019A	2020A	2021E	2022E
EPS (f.d.)	(0.03)	(0.03)	(0.03)	(0.01)
EPS (f.d.) (old)	-	-	(0.04)	-

EPS (f.d.) Quarterly Estimates (C\$)							
Year	2019A	2020A	2021E	2022E			
Q1	(0.01)	(0.01)	(0.01)	_			
Q2	(0.01)	0.00	0.00	_			
Q3	(0.01)	(0.01)	(0.01)	_			
Q4	0.00	0.00	(0.01)	_			

Supplemental Data				
Year	2019A	2020A	2021E	2022E
U3O8 (US\$/lb)	26	30	32	36

All figures in C\$, unless otherwise specified



Company Profile

Denison Mines Corp. has a diversified portfolio of uranium assets, including an interest in the McClean Lake milling operation; development projects; an environmental management division; and exploration properties located in Canada's Athabasca Basin



Equity Research August 13, 2021

Details

On August 3, the company completed an acquisition of 50% of JCU Exploration Company Limited (JCU) from UEX Corporation (UEX) for cash consideration of \$20.5mm. Earlier on the same date, UEX had purchased 100% of JCU from JCU's former parent company, Overseas Uranium Resources Development (OURD).

UEX's \$40.5mm purchase of JCU was financed with a \$41mm interest-free three-month term loan from Denison, half of which was immediately settled by the transfer of 50% of the JCU ownership interest, with the outstanding \$20.5mm balance secured by UEX's remaining stake in JCU. It was noted that the terms of the agreement permit UEX to extend the loan an additional three months, at the cost of a 4.0% interest charge applied retroactively to the balance as of the date of the original loan.

JCU's holdings are comprised of a range of joint venture interests in Canadian uranium projects, with three development stage projects including a 10% interest in Denison's flagship Wheeler River asset, as well as interests the Millennium and Kiggavik projects.

We calculate that Denison is acquiring 48.5mmlbs of uranium at US\$0.33/lb, which is well below the historical median acquisition valuation of US\$3.19/lb. Alternatively Denison paid US\$2.38/lb to secure an additional ~7mmlbs of uranium at Wheeler River, which was the key objective of the transaction, in our view.

Exhibit 1. Key Assets Acquired from JCU

			DML Revised	Global Resour	ce, 100% basis	Additional Pounds
Asset	Location	Previous Ownership	Interest, %	Grade %, U3O8	Pounds, Mlbs	to Denison, Mlbs
Wheeler River	Saskatchewan	90.0% DML 10% JCU	95%	3.23	135.1	6.8
Millennium	Saskatchewan	69.9% CCO 30.1% JCU	15.1%	2.57	104.9	15.8
Kiggavik	Nunavut	24.0% Orano 42.2% UC* 33.8% JCU	16.9%	0.46	132.6	22.4
Christie Lake	Saskatchewan	65.5% UEX 34.4% JCU	17.2%	1.57	20.4	3.5
Notes: 'UC' Urangesellschaft Canada, 'CCO' Cameco Corp., 'Orano' Orano Canada, Global Indicated and Inferred Total						48.5
Source: Company, TI	Securities Inc.					



Equity Research August 13, 2021

Outlook

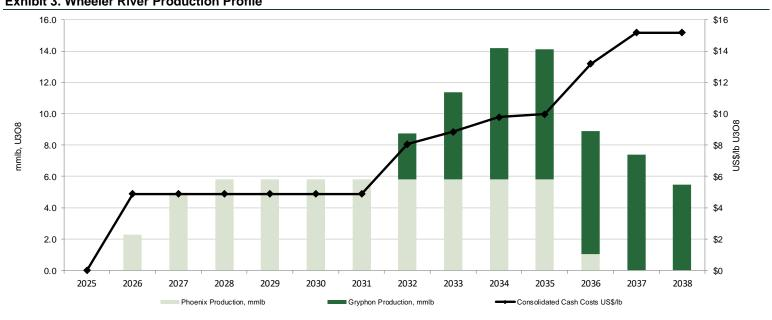
In addition to updating our estimates for the JCU transaction, we have updated our estimates to reflect the company's Q2/21 financial results and 2021 outlook (Exhibit 2). We have made no changes to our estimates for Wheeler River beyond the change in effective interest.

Exhibit 2. Denison 2021 Outlook

Business Segment	2021 Outlook C\$000	Actual to Q2/21	Commentary
Mining Segment			
Mineral Sales	\$3,709	\$0	Revenues of SABRE test mining program
Development and Operations	(\$4,972)	(\$1,579)	Midwest JV and legacy mine site expenditures
Exploration	(\$4,178)	(\$2,086)	
Mineral Property Exploration & Evaluation	(\$19,413)	(\$9,124)	Largely spending at Wheeler River
_	(\$24,854)	(\$12,789)	_
DES Segment			
DES Environmental Services	\$964	\$467	\$8.6mm of revenues offset by \$7.6mm of expenses
_	\$964	\$467	_
Corporate and Other Segment			
UPC Management Services	\$8,034	\$2,094	Contract terminated following UPC's conversion to a Trust.
Corporate Administration & Other	(\$6,854)	(\$4,260)	
_	\$1,180	(\$2,166)	_
Total Forecasted Cash Outflow	(\$22,710)	(\$14,488)	
*DML to receive a \$5.8mm payout in connection with term	. , ,	(,,	

Source: Company, TD Securities Inc.

Exhibit 3. Wheeler River Production Profile



Source: company, TDS



Equity Research August 13, 2021

Valuation

Denison is trading at 0.73x our 10%NAVPS estimate of \$1.84 (previously \$1.73) versus the base metal developers in our coverage universe at 0.77x.

Denison is currently trading at an EV/lb of US\$4.35 based on its total resources. This compares to its peer average currently trading at an EV/lb multiple of US\$3.98.

Justification of Target Price

Our \$1.65 target price (previously \$1.55) is based on 0.90x our 10%NAVPS estimate (unchanged) weighted 100% using a 0.81 Canadian dollar/U.S. dollar exchange ratio.

Key Risks to Target Price

Relative to the other companies in our equity coverage universe, we believe that an investment in Denison Mines is subject to a SPECULATIVE level of risk. Our recommendation is subject to forecast, financial, technical, political, and deposit-size risks. These include risks related to uranium prices; fuel cost; the governing fiscal and legislative regimes in the countries it operates in; the timing of key developments; market conditions; capital and operating costs; foreign exchange rates; resources; access to capital; operating parameters; permitting; environment; indigenous people; and staffing and key personnel retention. Denison's assets could be negatively affected by the ongoing restrictions to travel, social-distancing measures, and other challenges related to the COVID-19 pandemic.



Equity Research August 13, 2021

Exhibit 4.	Compan	y Snapshot
------------	--------	------------

2019A	2020A	2021E	2022E
0.59	0.29	1.01	1.35
592.6	637.5	742.4	805.7
(0.03)	(0.03)	(0.03)	(0.01)
(0.04)	(0.02)	(0.05)	(0.01)
2019A	2020A	2021E	2022E
			16.3
			11.9
			0.0
			4.0
			10.0
			0.0
			3.2
			0.0
			0.0
			0.0
			2.8
			(5.9)
` '		` '	(9.9)
, ,			(9.9)
` '	, ,		(3.0)
. ,	, ,		na
-	-	-	-
(18.1)	(16.3)	(7.8)	(7.0)
` '		` '	(9.8)
, ,	, ,	, ,	(0.01)
	, ,		(0.01)
, ,	, ,	, ,	, ,
			2022E
			5.8
0.0	0.0	0.0	0.0
2019A	2020A	2021E	2022E
(21.1)	(13.2)	(38.7)	(11.6)
(18.8)	(13.5)	(26.5)	(11.6)
4.7	30.5	150.7	0.0
(0.9)	0.3	(97.1)	0.0
(0.9)	(0.3)	(0.4)	0.0
(0.04)	(0.02)	(0.05)	(0.01)
2019A	2020A	2021E	2022E
8.2	25.0	51.2	39.5
16.5	49.4	81.4	69.8
300.0	320.7	470.3	457.5
14.9	11.8	22.9	22.9
0.0	0.0	0.0	0.0
89.8	93.4	119.1	113.3
0.0	0.0	0.0	0.0
1.6			46.9
210.1	227.3	351.2	344.2
-	-		-
	0.59 592.6 (0.03) (0.04) 2019A 15.5 14.4 0.0 3.7 15.2 0.0 2.6 4.1 0.0 1.0 (10.7) (14.4) (18.5) (5.4) na (18.1) (0.03) (0.03) 2019A (21.1) (18.8) 4.7 (0.9) (0.9) (0.04) 2019A 8.2 16.5 300.0 14.9 0.0 89.8 0.0 1.6	2019A 2020A 0.59 0.29 592.6 637.5 (0.03) (0.03) (0.04) (0.02) 2019A 2020A 15.5 14.4 14.4 10.6 0.0 0.0 3.7 2.5 15.2 9.0 0.0 0.0 2.6 3.3 4.1 4.2 0.0 0.0 0.0 0.0 1.0 (1.9) (10.7) (5.8) (14.4) (8.2) (18.5) (12.5) (5.4) (0.9) na na	2019A 2020A 2021E 0.59 0.29 1.01 592.6 637.5 742.4 (0.03) (0.03) (0.03) (0.04) (0.02) (0.05) 2019A 2020A 2021E 15.5 14.4 14.5 14.4 10.6 11.1 0.0 0.0 0.0 3.7 2.5 5.1 15.2 9.0 20.0 0.0 0.0 0.0 2.6 3.3 5.3 4.1 4.2 4.0 0.0 0.0 0.0 0.0 0.0 0.0 0.0 0.0 0.0 1.0 (1.9) 20.5 (10.7) (5.8) (1.5) (14.4) (8.2) (6.5) (18.5) (12.5) (10.6) (5.4) (0.9) (2.7) na na na (18.1) (16.3) (7.8)

working Capital		1.6	37.6	58.6	46.9
Shareholders' equity		210.1	227.3	351.2	344.2
	ATHABASC	Δ	Bell Lake	9	
	BASIN		Dell Lake	Murphy	Turkey Lake
	DASIN				Wolly
= 100% Denison			Waterfound Nort	h d	
Denison operated JV			Waterbury	MA	Eagle Pt.
Areva operated JV Cameco operated JV					McClean
				igar Lane Midwe	st
☆ Uranium mines and deposits ■ Uranium mill				* Packrat	
Uranium mill					Jasper Lake
50 km				1	
JO KIII		Man	thur River	Steve	lest Bear enson River
				0.01	moon myor
4.5		Mann La	Wheeler Ri	ver	
*Centennia	al M	lillennium			
	Bachman La	ake			
	-	Crawl	ford Moore L	.ake	
South Dufferin		Lake			
South Sunotini		(**	Lake		
			Lake		

Realized Metal Prices & Costs	2019A	2020A	2021E	2022E
Uranium, U3O8 (US\$/lb)	25.94	29.52	31.99	36.00
Forex CAD to USD	0.75	0.74	0.81	0.81

Production and Sales	2019A	2020A	2021E	2022E
Total U3O8 Production (000' lbs)	0	0	0	0

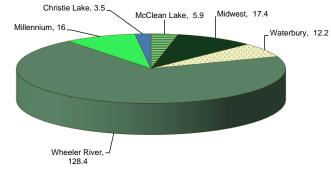
NAV Analysis				
	8% Discount		10% Discount	
	\$mm	\$/sh	\$mm	\$/sh
Mining Assets				
McClean Mill Complex (22.5%)	45.0	0.05	45.0	0.05
Athabasca Basin Resources (22.5% to 60%)	854.8	1.04	854.8	1.04
Phoenix (95%)	487.6	0.59	387.5	0.47
Gryphon (95%)	63.6	0.08	30.5	0.04
Hook-Carter Property	3.7	0.00	3.7	0.00
Total Project NAV	1454.7	1.76	1321.5	1.60
Other Tangible Assets				
Physical Uranium Holdings (12-month Forward)	102.2	0.12	102.2	0.12
Investment - GoviEx	13.5	0.02	13.5	0.02
Skyharbour Resources	2.0	0.00	2.0	0.00
Total Other Assets	117.7	0.14	117.7	0.14
Corporate Adjustments				
Working Capital	92.3	0.11	92.3	0.11
Long Term Debt	0.0	-	0.0	-
In the Money Options/Warrants	11.7	0.01	11.7	0.01
Estimated Working Capital Changes	-20.0	(0.02)	-20.0	(0.02)
Estimated Debt Additions	0.0	-	0.0	-
Total Corporate Adjustments	83.9	0.10	83.9	0.10
Total Net Asset Value C\$/sh.		2.01		1.84

	Tonnes	Grade	Interest	Contained
Asset	kt	%	%	mmlb
McClean Lake - Athabasca Basin	977	1.24	22.5	6
Midwest Deposit -Athabasca Basin	1,865	1.68	25.17	17
Wheeler River - Athabasca	1,891	3.24	95.0	128
Waterbury - Athabasca	291	1.50	65.9	12
Millennium	1,854	2.57	15.0	16
Christie Lake	588	1.57	17.2	4
Total Resources (all categories, M+I+I)	5,025	3.30		183

US\$ EV/lb Athabasca Basin and categories (M+I+I) \$4.35

Resources

Resources by Asset (mm lb U3O8)



Source: Company, TDS

TD Securities Inc.

Action Note



Equity Research August 13, 2021

TD Securities Equity Research Disclosures

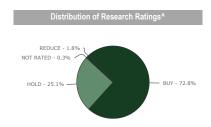
Company	Ticker	Disclosures
Denison Mines Corp.	DML-T	1, 2, 4

- 1. TD Securities Inc., TD Securities (USA) LLC or an affiliated company has managed or co-managed a public offering of securities within the last 12 months with respect to the subject company.
- 2. TD Securities Inc., TD Securities (USA) LLC or an affiliated company has received compensation for investment banking services within the last 12 months with respect to the subject company.
- 3. TD Securities Inc., TD Securities (USA) LLC or an affiliated company expects to receive compensation for investment banking services within the next three months with respect to the subject company.
- 4. TD Securities Inc. or TD Securities (USA) LLC has provided investment banking services within the last 12 months with respect to the subject company.
- 5. A long position in the securities of the subject company is held by the research analyst, by a member of the research analyst's household, or in an account over which the research analyst has discretion or control.
- 6. A short position in the securities of the subject company is held by the research analyst, by a member of the research analyst's household, or in an account over which the research analyst has discretion or control.
- 7. A long position in the derivative securities of the subject company is held by the research analyst, by a member of the research analyst's household, or in an account over which the research analyst has discretion or control.
- 8. A short position in the derivative securities of the subject company is held by the research analyst, by a member of the research analyst's household, or in an account over which the research analyst has discretion or control.
- 9. TD Securities Inc. and/or an affiliated company is a market maker, or is associated with the specialist that makes a market, in the securities of the subject company.
- 10. TD Securities Inc. and/or affiliated companies own 1% or more of the equity securities of the subject company.
- 11. A partner, director or officer of TD Securities Inc. or TD Securities (USA) LLC, or a research analyst involved in the preparation of this report has, during the preceding 12 months, provided services to the subject company for remuneration.
- 12. This security has Subordinate voting shares.
- 13. This security has Restricted voting shares.
- 14. This security has Non-voting shares.
- 15. This security has Variable voting shares.
- 16. This security has Limited voting shares.

Additional Important Disclosures

Price Graphs

Full disclosures for all companies covered by TD Securities can be viewed at https://www.tdsresearch.com/equities/welcome.important.disclosure.action by TD Securities' institutional equity clients.





Current as of: August 13, 2021

- ^ Percentage of subject companies under each rating category: BUY (covering ACTION LIST BUY, BUY and SPECULATIVE BUY ratings), HOLD, and REDUCE (covering TENDER and REDUCE ratings) and NOT RATED (covering UNDER REVIEW, SUSPENDED, and NOT RATED).
- * Percentage of subject companies within each of the four categories (BUY, HOLD, REDUCE, and NOT RATED) for which TD Securities Inc. has provided investment banking services within the last 12 months.

Definition of Research Ratings

ACTION LIST BUY: The stock's total return is expected to exceed a minimum of 15% (with higher thresholds for less liquid, more risky securities) over the next 12 months and it is a top pick in the Analyst's sector.

BUY: The stock's total return is expected to exceed a minimum of 10% (with higher thresholds for less liquid, more risky securities) over the next 12 months.

SPECULATIVE BUY: The stock's total return is expected to exceed a minimum of 30% over the next 12 months (with higher thresholds for less liquid securities); however, there is material event risk associated with the investment that could result in a significant loss.

TD Securities Inc.

Action Note



Equity Research August 13, 2021

HOLD: The stock's total return is expected to be between 0% and 10%, (with higher thresholds for less liquid, more risky securities) over the next 12 months.

TENDER: Investors are advised to tender their shares to a specific offer for the company's securities or to support a proposed combination reflecting our view that a superior offer is not forthcoming.

REDUCE: The stock's total return is expected to be negative over the next 12 months.

SUSPENDED: Due to evolving circumstances, we can no longer generate what we consider a defensible target price and rating at the current time.

UNDER REVIEW: Our rating is under review pending additional information and/or analysis. The prior rating should not be relied on.

NOT RATED: We do not currently produce a recommendation and a target price on this security.

Risk ratings are relative to other companies in the TD Securities Equity Research coverage universe. In order of increasing risk, our risk ratings are LOW, MEDIUM, HIGH, and SPECULATIVE. These risk ratings are not meant to be compared to ratings on other securities and asset classes outside our Equity Research coverage universe.

Overall Risk Rating in order of increasing risk: Low (5.9% of coverage universe), Medium (41.0%), High (45.7%), Speculative (7.4%)

Research Dissemination Policy

TD Securities makes its research products available in electronic and/or printed formats. If there are any subsequent material changes to the reports it publishes, TD Securities will as soon as practicable distribute such reports with the relevant changes to its institutional clients who are entitled to receive them. Entitled institutional clients may also receive our research via third-party platforms including, but not limited to, Bloomberg, FactSet, Refinitiv, and S&P Capital IQ. All research is available by password to entitled institutional clients at https://www.tdsresearch.com/equities. TD Securities may also update proprietary models; these models may be obtained by entitled institutional clients by contacting the research analyst directly. There is no planned frequency of updates to these models.

Analyst Certification

Each analyst of TD Securities Inc. whose name appears on page 1 of this research report hereby certifies that (i) the recommendations and opinions expressed in the research report accurately reflect the research analyst's personal views about any and all of the securities or issuers discussed herein that are within the analyst's coverage universe and (ii) no part of the research analyst's compensation was, is, or will be, directly or indirectly, related to the provision of specific recommendations or views expressed by the research analyst in the research report.

Disclaimer

This material is for general informational purposes only and is not investment advice nor does it constitute an offer, recommendation or solicitation to buy or sell a particular financial instrument. It does not have regard to the specific investment objectives, financial situation, risk profile or the particular needs of any specific person who may receive this material. No representation is made that the information contained herein is accurate in all material respects, complete or up to date, nor that it has been independently verified by TD Securities. Recipients of this analysis or report are to contact the representative in their local jurisdiction with regards to any matters or questions arising from, or in connection with, the analysis or report.

Historic information regarding performance is not indicative of future results and investors should understand that statements regarding future prospects may not be realized. All investments entail risk, including potential loss of principal invested. Performance analysis is based on certain assumptions, the results of which may vary significantly depending on the modelling inputs assumed. This material, including all opinions, estimates and other information, constitute TD Securities' judgment as of the date hereof and is subject to change without notice. The price, value of and income from any of the securities mentioned in this material can fall as well as rise. Any market valuations contained herein are indicative values as of the time and date indicated. Such market valuations are believed to be reliable, but TD Securities does not warrant their completeness or accuracy. Different prices and/or valuations may be available elsewhere and TD Securities suggests that valuations from other sources be obtained for comparison purposes. Any price or valuation constitutes TD Securities' judgment and is subject to change without notice. Actual quotations could differ subject to market conditions and other factors.

TD Securities disclaims any and all liability relating to the information herein, including without limitation any express or implied representations or warranties for, statements contained in, and omissions from, the information. TD Securities is not liable for any errors or omissions in such information or for any loss or damage suffered, directly or indirectly, from the use of this information. TD Securities may have effected or may effect transactions for its own account in the securities described herein. No proposed customer or counterparty relationship is intended or implied between TD Securities and a recipient of this document.

TD Securities makes no representation as to any tax, accounting, legal or regulatory issues. Investors should seek their own legal, financial and tax advice regarding the appropriateness of investing in any securities or pursuing any strategies discussed herein. Investors should also carefully consider any risks involved. Any transaction entered into is in reliance only upon the investor's judgment as to financial, suitability and risk criteria. TD Securities does not hold itself out to be an advisor in these circumstances, nor do any of its representatives have the authority to do so.

The information contained herein is not intended for distribution to, or use by, any person in any jurisdiction where such distribution or use would be contrary to applicable law or regulation or which would subject TD Securities to additional licensing or registration requirements. It may not be copied, reproduced, posted, transmitted or redistributed in any form without the prior written consent of TD Securities.

If you would like to unsubscribe from our email distribution lists at any time, please contact your TD Securities Sales Contact. If you are located in Europe, Asia, Australia or New Zealand you may also unsubscribe by emailing us at Privacy.EAP@tdsecurities.com.

You can access our Privacy Policy here (http://www.tdsecurities.com/tds/content/AU_PrivacyPage).

Australia: If you receive this document and you are domiciled in Australia, please note that this report is intended to be issued for general information purposes only and distributed through the Toronto Dominion Australia Limited ("TDAL"). TDAL does not hold itself out to be providing financial advice in these circumstances. TD Securities is a trademark and represents certain investment dealing and advisory activities of Toronto-Dominion Bank and its subsidiaries, including TDAL. The Toronto-Dominion Bank is not an authorized deposit-taking or financial services institution in Australia. TDAL is a holder of an Australian Financial Services License (404698) and is regulated by the Australian Securities and Investments Commission

Canada: Canadian clients wishing to effect transactions in any security discussed herein should do so through a qualified salesperson of TD Securities Inc. TD Securities Inc. is a member of the Canadian Investor Protection Fund.

TD Securities Inc.

Action Note



Equity Research August 13, 2021

China, India and South Korea: Insofar as the document is received by any persons in the People's Republic of China ("PRC"), India and South Korea, it is intended only to be issued to persons who have the relevant qualifications to engage in the investment activity mentioned in this document. The recipient is responsible for obtaining all relevant government regulatory approvals/licenses themselves, and represents and warrants to TD Bank that the recipient's investments in those securities do not violate any law or regulation, including, but not limited to, any relevant foreign exchange regulations and/or overseas investment regulations. The Toronto-Dominion Bank has a representative office in Shanghai, Mumbai and Seoul which should be contacted for any general enquiry related to The Toronto-Dominion Bank or its business. However, neither any of the Toronto-Dominion Bank offshore branches/subsidiaries nor its representative offices are permitted to conduct business within the borders of the PRC, India and South Korea. In locations in Asia where the Bank does not hold licenses to conduct business in financial services, it is not our intention to, and the information contained in this document should not be construed as, conducting any regulated financial activity, including dealing in, or the provision of advice in relation to, any regulated instrument or product. This publication is for general information only, without addressing any particular needs of any individual or entity, and should not be relied upon without obtaining specific advice in the context of specific circumstances.

Hong Kong SAR (China): This document, which is intended to be issued in Hong Kong SAR (China) ("Hong Kong") only to Professional Investors within the meaning of the Securities and Futures Ordinance (the "SFO") and the Securities and Futures (Professional Investor) Rules made under the SFO, has been distributed through Toronto-Dominion Bank, Hong Kong Branch, which is regulated by the Hong Kong Monetary Authority.

Japan: For Japanese residents, please note that if you have received this document from Toronto-Dominion Bank entities based outside Japan, it is being provided to qualified financial institutions ("QFI") only under a relevant exemption to the Financial Instruments and Exchange Act.

If you have received this document from TD Securities (Japan) Co., Ltd., it is being provided only to institutional investors. TD Securities (Japan) Co., Ltd. is regulated by the Financial Services Agency of Japan and is distributing this document in Japan as a Type 1 Financial Instruments Business Operator registered with the Kanto Local Finance Bureau under registration number, Kinsho 2992, and a member of Japan Securities Dealers Association.

New Zealand: The Toronto-Dominion Bank is not a "registered bank" in New Zealand under the Reserve Bank Act 1989.

Singapore: This report is distributed in Singapore by The Toronto-Dominion Bank, Singapore Branch, and recipients in Singapore of this report are to contact The Toronto-Dominion Bank, Singapore Branch in respect of any matters arising from, or in connection with, this report. The Toronto-Dominion Bank, Singapore Branch is regulated by the Monetary Authority of Singapore. Where this report is issued or promulgated in Singapore, it is only intended for distribution to a person who is an accredited investor, expert investor or institutional investor as defined in the Securities and Futures Act (Cap. 289), or the Securities and Futures (Prescribed Specific Classes of Investors) Regulations 2005, or the Securities and Futures (Classes of Investors) Regulations 2018 issued by the Monetary Authority of Singapore.

United Kingdom and Europe: This document is prepared, issued or approved for issuance in the UK and Europe by TD Securities Limited in respect of investment business as agent and introducer for TD Bank. The Toronto-Dominion Bank is authorised by the Prudential Regulation Authority and subject to regulation by the Financial Conduct Authority and limited regulation by the Prudential Regulation Authority. TD Securities Limited is authorised and regulated by the Financial Conduct Authority. Insofar as the document is issued in or to the United Kingdom or Europe, it is intended only to be issued to persons who (i) are persons falling within Article 19(5) ("Investment professional") of the Financial Services and Markets Act 2000 (Financial Promotion) Order 2005 (as amended, the "Financial Promotion Order"), (ii) are persons falling within Article 49(2)(a) to (d) ("High net worth companies, unincorporated associations, etc.") of the Financial Promotion Order, or (iii) are persons to whom an invitation or inducement to engage in investment activity (within the meaning of section 21 of the Financial Services and Markets Act 2000) in connection with the issue or sale of any securities may otherwise lawfully be communicated or caused to be communicated. European clients wishing to effect transactions in any security discussed herein should do so through a qualified salesperson of TD Securities Limited. Insofar as the information in this report is issued in the U.K. and Europe, it has been issued with the prior approval of TD Securities Limited.

United States: U.S. clients wishing to effect transactions in any security discussed herein must do so through a registered representative of TD Securities (USA) LLC.

TD Securities is a trademark of TD Bank and represents TD Securities Inc., TD Securities (USA) LLC and TD Securities Limited and certain investment and corporate banking activities of TD Bank and its subsidiaries.

© Copyright 2021 The Toronto-Dominion Bank. All rights reserved.

Full disclosures for all companies covered by TD Securities can be viewed at https://www.tdsresearch.com/equities/welcome.important.disclosure.action