

FISSION URANIUM CORP.

Execution of Subscription Agreement & Offtake Agreement with CGN Mining

EVENT

Fission Uranium Corp. has announced that it has entered into a subscription agreement with CGN Mining Company Ltd. ("CGN"). The company also elaborated on the off-take agreement with CGN.

BOTTOM LINE

Neutral – Today's announcement takes the initial December 21 release another step forward. We reiterate our Buy recommendation and increase our target price to \$1.60 per share (from \$1.55 previously).

FOCUS POINTS

- Off-take Agreement: CGN Mining will purchase 20% of Patterson Lake South's annual production and will have the option to for an additional 15%. We expect CGN to maximize this.
- The Deal: CGN will invest C\$82M in a private placement into Fission Uranium for 19.99% of the company at C\$0.85/share (\$3M deposit received). CGN's first foray into Canadian uranium is a positive for Fission Uranium and the Canadian uranium industry in particular as the Chinese have finally pulled the trigger in investing in a uranium project in Canada. This highlights its desire for stable jurisdictions with a solid history of production.
- **Best available price:** The C\$0.85/share price offer is a 25% premium to FCU's last close and a 40% premium to the 30-day VWAP. Based on the 106M lbs U₃O₈ 43-101 resource for Fission Uranium, the 19.99% stake represents a valuation of C\$3.88/lb or US\$2.78/lb. This is low relative to the Post-Fukushima average of US\$3.78/lb and PLS' status as a world-class asset. However, this may be the best available in the current market.

Recommendation:	BUY
Symbol/Exchange:	FCU-TSX, FCUUF-OTC
Sector:	Metals & Mining
All dollar values in C\$ unless of	therwise noted.
Current Price:	\$0.76
Target Price:	\$1.60↑
Return Target:	110%
Cash on hand	\$12.0M

Financial summary

Shares O/S (M)	387.2	52-week range	\$0.54 - 1.68
Market cap (\$M)	\$290.4	Avg. weekly vol. (000)	2.88
Market float (\$M)	\$277.9	Fiscal year-end	30-Jun
Indicated Resource	U3O8 Grade	Attrib Resource	Tonnage
Patterson Lake South	1.58%	79.61M lbs.	2.291Mt
Inferred Resource			
Patterson Lake South	1.30%	25.88M lbs.	0.901Mt
Global Resource		105.00M lbs.	3.192Mt

Source: Company Reports, Capital IQ



Company profile: Fission Uranium is a Canadian based uranium company focused on the acquisition, exploration and development of uranium properties in Canada's Athabasca Basin.

Rob Chang, MBA

rchang@cantor.com (416) 849-5008 Michael Wichterle, MBA, CAIA

mwichterle@cantor.com (416) 849-5005

Sales/Trading — Toronto: (416) 363-5757, (866) 442-4485

OFF-TAKE FOR 20% WITH 15% OPTION

CGN has secured a 20% off-take from Patterson Lake South with an option for an additional 15%. Given the demand for uranium from the Chinese, we expect CGN to maximize its off-take at 35%. It was noted that the deal is at "industry standard terms", which we assume to be spot price less a 5%-10% discount at the time.

While the potential of an up to 35% off-take is steep relative to the 20% interest that CGN has obtained, management has noted that this is in relation to the premium paid by CGN, which is 42% relative to the 30-day vwap price of \$0.60/share. While clearly a nice premium, we do note below that the \$/lb valuation is low relative to historical transactions (takeouts and major investments) and is likely a reflection of market conditions.

FIRST CHINESE ENTITY TO INVEST DIRECTLY IN CANADIAN URANIUM

We view CGN Mining's first foray into Canadian uranium as a positive for Fission Uranium and the Canadian uranium industry in particular as the Chinese have finally pulled the trigger in investing in a uranium project in Canada. This highlights China's desire for stable jurisdictions with a solid history of production. The valuation is low in our opinion but is perhaps a reflection of the current state of the market. Given the weak financing markets and a need to add cash, FCU has added a highly sought-after partner at a 25% premium to its last close price and a 42% premium to its 30-day VWAP.

CGN will acquire 96,736,540 common shares of FCU in exchange for the C\$82.2M in cash. CGN may not trade its acquired shares in FCU for a period of four months plus one day from the closing date of the offering. CGN will also be entitled to nominate two directors to FCU's board of directors (increasing from seven to nine). Approval from the TSX is still required and is expected in the coming week or so.

Based on the 106 M lbs U₃O₈ resource for Fission Uranium, the 19.99% stake represents a valuation of C\$3.88/lb or US\$2.78/lb. As seen in our graph in Exhibit 1, the transaction values Patterson Lake South at US\$2.78/lb, which is low relative the Post-Fukushima average of US\$3.78/lb and is particularly so given PLS' status as one of the premier undeveloped uranium deposits in the world.



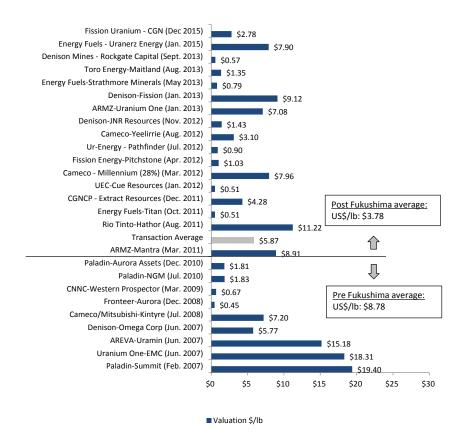


Exhibit 1. Notable uranium public transaction valuations (\$USD)

Source: Cantor Fitzgerald Canada Research

The investment into FCU by CGN is a landmark transaction as it is the first direct investment into a Canadian uranium company by a Chinese entity. CGN is an investment holding company that is listed on the Hong Kong Stock Exchange and is engaged in the trading of uranium. The controlling shareholder of CGN is China Uranium Development Company Limited, which is a wholly owned subsidiary of China General Nuclear Power Corporation – the leading clean energy corporation in China.

It will be interesting to see how this transaction impacts the takeout potential for Fission Uranium now that CGN has a 19.99% stake in the company. CGN was widely viewed as a potential acquirer of FCU and at a very good valuation it now has an inside track to do so. Any new bidder will have to work with CGN if it were to acquire FCU.

Recall that after having announced an initial global resource of just over 105M lbs earlier in January, impressive potential project economics have been disclosed in September (\$1.81B pre-tax NPV10% and 46.7% pre-tax IRR using a base case US\$65/lb U3O8 price along with an exchange rate of US\$0.85: C\$1.00), highlighted by a mine life of 14 years, producing a total estimated 100.8M lbs. The PEA demonstrates the viability and profitability of the project.

The PEA projects an assumed 14-year mine life producing 100.8M lbs at a metallurgical recovery of 95% with 77.5M lbs U3O8 recovered in the first six



years of production. The average annual production is forecast to be 7.2M lbs U₃O₈ over the total mine life. The payback period is estimated to total 1.4 years pre-tax, or 1.7 years post-tax, while the base case pre-tax net cash flow from the proposed LOM is expected at \$4.12B or post-tax, \$2.53B.

The transaction is expected to close on January 11, 2016 at 2pm Pacific time. The transaction carries a C\$3M break fee. The LOI further provides that the break fee will be payable by CGN Mining to Fission in the event that CGN Mining shareholder approval, Hong Kong Stock Exchange approval or the approval of the Chinese government is not obtained by February 29, 2016, Pacific time.

VALUATION AND RECOMMENDATION

We are maintaining our Buy recommendation with a target price of C\$1.60 per share, which is up 3% from C\$1.55 per share. Our target price is based on a 1.0x multiple to our NAV_{10%} valuation of \$1.60 per share. Based on Friday's close, this represents upside of 113%.

Our NAV valuation for Fission Uranium remains effectively the same at C\$1.60 per share as positive fluctuations in the USD/CAD exchange rate were offset by the modelling of reduced revenue stemming from a 35% off-take to CGN at an estimated 10% discount to spot prices at the time.

Exhibit 2. Patterson Lake South Net Asset Value

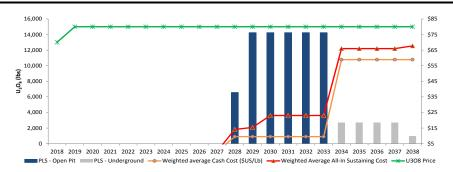
Mining Assets			
		C\$ 000s	Per share
Patterson Lake South	(100%)	600,419	1.22
Total Mining Assets		600.419	1.22

Financial Assets		
	C\$ 000s	Per share
Cash	94,200	0.19
Working Capital net of cash	(7,797)	(0.02)
LT Liabilities	0	0.00
Proceeds from ITM Instruments	100,457	0.20
12% Stake in Fission 3.0	1,870	0.00
	186,860	0.38
Net Asset Value	787,279	1.60
Shares Outstanding (000's)	483,310	
NAV/sh	\$1.63	
Diluted shares outstanding	493,513	
NAV per Diluted share (C\$/share)	\$1.60	
Current share price (C\$/share)	\$0.73	
Price / NAV	0.46x	
(1) Corporate adjustments are as of last reported Finance	cial Statemen	ts

(1) Corporate adjustments are as of last reported Financial Statements Source: Cantor Fitzgerald Canada Research



Exhibit 3. PLS Production and cost profile



Source: Cantor Fitzgerald Canada Research

Exhibit 4. Uranium Price Forecast

	2013A	2014A	2015E	2016E	2017E	2018E	2019E		
U3O8 Price	\$38.53	\$33.48	\$37.82	\$48.75	\$60.00	\$70.00	\$80.00		
Source: Cantor Fitzgerald Canada Research									

Exhibit 5. Comparable Valuation

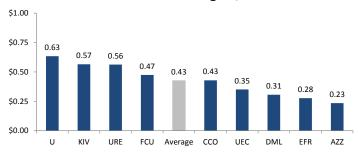
Uranium Producer Company Name	Stage	Stock Price (Local \$)	Market Cap (\$'000)	Enterprise Value (\$'000)) 43-101 Resources (M lbs)					MKT / LB	EV / LB
					Avg Grade	P&P	M&I	Inferred	Total		
Cameco Corporation (TSX:CCO)	Production	16.06	6,356,427.9	7,784,530.9	7.576%	465.1	245.9	288.8	999.8	\$6.36	\$7.79
Energy Fuels Inc. (TSX:EFR)	Production	3.41	154,350.7	128,992.9	0.091%	0.0	100.0	40.4	140.3	\$1.10	\$0.92
Paladin Energy Ltd (ASX:PDN)	Production	0.24	398,325.9	630,958.9	0.079%	174.3	193.6	153.8	521.7	\$0.76	\$1.21
Uranium Energy Corp. (NYSE:UEC)	Production	1.01	141,700.1	161,265.6	0.062%	0.0	32.4	36.3	68.7	\$2.06	\$2.35
UR-Energy Inc. (TSX:URE)	Production	0.98	127,585.0	113,261.4	0.080%	0.0	34.5	10.3	44.9	\$2.84	\$2.52
Producer Average			\$1,435,677.9	\$1,763,801.9		127.9	121.3	105.9	355.1	\$2.62	\$2.96

*Market Cap and Enterprise value for Paladin Energy and Uranium Energy Corp. has been converted to \$CAD at the prevailing \$AUD/\$CAD or \$USD/\$CAD market exchange rate

Uranium Explorer/Developer		Stock Price	Market	Enterprise						
Company Name	Stage	(\$Local)	Cap (C\$'000)	Value (C\$'000)	43-101 Resources (M lbs)			MKT / LB	EV / LB	
	Producers				Avg Grade	M&I	Inferred	Total		
Hathor Exploration (Acquired)	Exploration	4.70	654,240.0	581,240.0	8.628%	17.2	40.7	57.9	\$11.29	\$10.03
Denison Mines (TSX:DML)	Exploration	0.65	336,985.1	224,126.3	2.29%	102.0	97.6	199.7	\$1.69	\$1.12
Fission Uranium Corp. (TSX:FCU)	Exploration	0.76	290,409.6	281,456.0	1.51%	79.6	25.9	105.5	\$2.75	\$2.67
NexGen Energy (TSXV:NXE)*	Exploration	0.79	226,638.8	205,888.9	0.64%	0.0	0.0	148.6	\$1.53	\$1.39
Kivalliq Energy Corp. (TSXV:KIV)	Exploration	0.10	20,598.1	18,317.7	0.69%	0.0	43.3	43.3	\$0.48	\$0.42
UEX Corp. (TSX:UEX)	Exploration	0.16	39,362.4	32,793.1	0.84%	68.2	16.5	84.7	\$0.46	\$0.39
Peninsula Energy Ltd. (ASX:PEN)**	Development	1.06	185,051.1	155,833.6	0.05%	17.2	30.2	47.4	\$3.90	\$3.29
Azarga Uranium (TSX:AZZ)	Development	0.29	17,496.4	14,684.8	0.17%	18.1	5.7	23.8	\$0.74	\$0.62
Average			\$221,347.7	\$189,292.6		37.8	32.5	88.9	\$2.85	\$2.49

^{*} Until a maiden resource is published, given drilling to date, Cantor Fitzgerald Canada currently estimates a 148.6M lb resource at 0.64% U308 for NexGen Energy

Uranium Coverage P/NAV



Source: Cantor Fitzgerald Canada



^{**} Market Cap and Enterprise value for Peninsula Energy has been converted to \$CAD at the prevailing \$AUD/\$CAD market exchange rate

DISCLAIMERS AND DISCLOSURES

Disclaimers

The opinions, estimates and projections contained in this report are those of Cantor Fitzgerald Canada Corporation. ("CFCC") as of the date hereof and are subject to change without notice. CFCC makes every effort to ensure that the contents have been compiled or derived from sources believed to be reliable and that contain information and opinions that are accurate and complete; however, CFCC makes no representation or warranty, express or implied, in respect thereof, takes no responsibility for any errors and omissions which may be contained herein and accepts no liability whatsoever for any loss arising from any use of or reliance on this report or its contents. Information may be available to CFCC that is not herein.

This report is provided, for informational purposes only, to institutional investor clients of CFCC, and does not constitute an offer or solicitation to buy or sell any securities discussed herein in any jurisdiction where such offer or solicitation would be prohibited. This report is issued and approved for distribution in Canada, CFCC, a member of the Investment Industry Regulatory Organization of Canada ("IIROC"), the Toronto Stock Exchange, the TSX Venture Exchange and the CIPF. This report is has not been reviewed or approved by Cantor Fitzgerald USA., a member of FINRA. This report is intended for distribution in the United States only to Major Institutional Investors (as such term is defined in SEC 15a-6 and Section 15 of the Securities Exchange Act of 1934, as amended) and is not intended for the use of any person or entity that is not a major institutional investor. Major Institutional Investors receiving this report should effect transactions in securities discussed in the report through Cantor Fitzgerald USA.

Non US Broker Dealer 15a-6 disclosure: This report is being distributed by (CF Canada/CF Europe/CF Hong Kong) in the United States and is intended for distribution in the United States solely to "major U.S. institutional investors" (as such term is defined in Rule15a-6 of the U.S. Securities Exchange Act of 1934 and applicable interpretations relating thereto) and is not intended for the use of any person or entity that is not a major institutional investor. This material is intended solely for institutional investors and investors who Cantor reasonably believes are institutional investors. It is prohibited for distribution to non-institutional clients including retail clients, private clients and individual investors. Major Institutional Investors receiving this report should effect transactions in securities discussed in this report through Cantor Fitzgerald & Co. This report has been prepared in whole or in part by research analysts employed by non-US affiliates of Cantor Fitzgerald & Co that are not registered as broker-dealers in the United States. These non-US research analysts are not registered as associated persons of Cantor Fitzgerald & Co. and are not licensed or qualified as research analysts with FINRA or any other US regulatory authority and, accordingly, may not be subject (among other things) to FINRA's restrictions regarding communications by a research analyst with a subject company, public appearances by research analysts, and trading securities held by a research analyst account.

Potential conflicts of interest

The author of this report is compensated based in part on the overall revenues of CFCC, a portion of which are generated by investment banking activities. CFCC may have had, or seek to have, an investment banking relationship with companies mentioned in this report. Cantor and/or its officers, directors and employees may from time to time acquire, hold or sell securities mentioned herein as principal or agent. Although CFCC makes every effort possible to avoid conflicts of interest, readers should assume that a conflict might exist, and therefore not rely solely on this report when evaluating whether or not to buy or sell the securities of subject companies.

Disclosures as of January 11, 2016

CFCC has not provided investment banking services or received investment banking related compensation from Fission Uranium within the past 12 months.

The analysts responsible for this research report *do have*, either directly or indirectly, a long or short position in the shares or options of Fission Uranium.

The analyst responsible for this report *has* visited the material operations of Fission Uranium. No payment or reimbursement was received for the related travel costs.

Analyst certification

The research analyst whose name appears on this report hereby certifies that the opinions and recommendations expressed herein accurately reflect his personal views about the securities, issuers or industries discussed herein.

Definitions of recommendations

BUY: The stock is attractively priced relative to the company's fundamentals and we expect it to appreciate significantly from the current price over the next 6 to 12 months.

BUY (Speculative): The stock is attractively priced relative to the company's fundamentals, however investment in the security carries a higher degree of risk.

HOLD: The stock is fairly valued, lacks a near term catalyst, or its execution risk is such that we expect it to trade within a narrow range of the current price in the next 6 to 12 months. The longer term fundamental value of the company may be materially higher, but certain milestones/catalysts have yet to be fully realized.

SELL: The stock is overpriced relative to the company's fundamentals, and we expect it to decline from the current price over the next 6 to 12 months.

TENDER: We believe the offer price by the acquirer is fair and thus recommend investors tender their shares to the offer.

UNDER REVIEW: We are temporarily placing our recommendation under review until further information is disclosed.

Member-Canadian Investor Protection Fund.

Customers' accounts are protected by the Canadian Investor
Protection Fund within specified
limits. A brochure describing the nature and limits of coverage
is available upon request.

